The Geological Society of America Special Paper 424 2007

## Cenozoic mass extinctions in the deep sea: What perturbs the largest habitat on Earth?

## Ellen Thomas\*

Center for the Study of Global Change, Department of Geology and Geophysics, Yale University, New Haven, Connecticut 06520-8109, USA

### **ABSTRACT**

Deep-sea benthic foraminifera live in the largest habitat on Earth, constitute an important part of its benthic biomass, and form diverse assemblages with common cosmopolitan species. Modern deep-sea benthic foraminiferal assemblages are strongly influenced by events affecting their main food source, phytoplankton (a relationship known as bentho-pelagic coupling). Surprisingly, benthic foraminifera did not suffer significant extinction at the end of the Cretaceous, when phytoplankton communities underwent severe extinction. Possibly, bentho-pelagic coupling was less strong than today in the warm oceans of the Cretaceous-Paleogene, because of differences in the process of food transfer from surface to bottom, or because more food was produced chemosynthetically on the seafloor. Alternatively, after the end-Cretaceous extinction the food supply from the photic zone recovered in less time than previously thought. In contrast, deep-sea benthic foraminifera did undergo severe extinction (30%–50%) of species) at the end of the Paleocene, when planktic organisms show rapid evolutionary turnover, but no major extinction. Causes of this benthic extinction are not clear: net extinction rates were similar globally, but there is no independent evidence for global anoxia or dysoxia, nor of globally consistent increase or decrease in productivity or carbonate dissolution. The extinction might be linked to a global feature of the end-Paleocene environmental change, i.e., rapid global warming. Cenozoic deep-sea benthic faunas show gradual faunal turnover during periods of pronounced cooling and increase in polar ice volume: the late Eocene-early Oligocene, the middle Miocene, and the middle Pleistocene. During the latter turnover, taxa that decreased in abundance during the earlier two turnovers became extinct, possibly because of increased oxygenation of the oceans, or because of increased seasonality in food delivery. The Eocene-Oligocene was the most extensive of these turnovers, and benthopelagic coupling may have become established at that time.

**Keywords:** deep-sea benthic foraminifera, extinction, K/Pg boundary, P/E boundary, E/O boundary, global warming, global cooling.

<sup>\*</sup>Also at: Department of Earth and Environmental Sciences, Wesleyan University, Middletown, Connecticut 06459-0139, USA.

Thomas, E., 2007, Cenozoic mass extinctions in the deep sea: What perturbs the largest habitat on Earth?, *in* Monechi, S., Coccioni, R., and Rampino, M.R., eds., Large Ecosystem Perturbations: Causes and Consequences: Geological Society of America Special Paper 424, p. 1–23, doi: 10.1130/2007.2424(01). For permission to copy, contact editing@geosociety.org. ©2007 The Geological Society of America. All rights reserved.

### INTRODUCTION

The deep-sea floor (bathyal and abyssal depths, i.e., depths >200 m) constitutes the largest habitat on Earth (e.g., Norse, 1994; Verity et al., 2002). The deep-ocean floor had long been thought to be devoid of life (Wyville Thomson, 1873), but in the early 1840s the Antarctic expedition of James Clarke Ross on the Erebus found indications that life existed there. Convincing evidence emerged during the Lightning and Porcupine expeditions in the late 1860s (Wyville Thomson, 1873), which led to the organization of the *Challenger* Expedition (1872–1876; Murray, 1895). This expedition abundantly documented that the deep-ocean floor was inhabited by many forms of life, and one of the zoological volumes in the expedition reports describes deepsea foraminifera (Brady, 1884). Until the 1960s, deep-sea faunas were considered to have relatively low diversities, but studies in the second half of the twentieth century established that deepsea ecosystems are characterized by low density of individuals at high species diversities (e.g., Sanders et al., 1965; Grassle and Maciolek, 1992; Gage, 1996, 1997; Rex et al., 1997; Levin et al., 2001; Snelgrove and Smith, 2002). The deep sea is still one of the least known ecosystems on Earth, however, and even general features of its high diversity, comparable to that in tropical rain forests and coral reefs, are not well known or understood, e.g., whether there are diversity gradients between high and low latitudes (e.g., Gage, 1996; Culver and Buzas, 2000; Rex et al., 2000; Levin et al., 2001), and how to explain diversity gradients with depth (see discussion in Rex et al., 2005). In addition, we do not know how much of the organic matter in the oceanic carbon cycle is contributed by photosynthesizing eukaryotes, how much by photosynthesizing prokaryotes (e.g., Kolber et al., 2000), or how much by lithoautotrophic prokaryotes (e.g., Herndl et al., 2005; Bach et al., 2006).

Present deep-ocean biota live perpetually in the dark, over most of the present ocean floor at temperatures close to freezing, under high pressures, at constant salinities, and in a world where very little food arrives, mainly derived from surface primary productivity hundreds to thousand of meters higher in the water column (e.g., Tappan, 1986; Gooday, 2003). Deep-sea biota outside hydrothermal vent regions and cold seep areas are thus surviving in an extremely low food environment, and are generally slow-growing and small. The seemingly monotonous environment is patchy on varying time-space scales, with skeletons of agglutinated, tree-shaped unicellular organisms (Xenophyophorans) serving as substrate for smaller unicellular biota (Hughes and Gooday, 2004), and with arrival of phytodetritus patches (algal debris aggregated by mucus from various organisms) in regions of seasonal blooms (e.g., Rice et al., 1994), as well as such unpredictable events as whale-falls (e.g., Gooday and Rathburn, 1999; Gooday, 2002; Smith and Baco, 2003; Rathburn et al., 2005). Environmental heterogeneity is enhanced because the lack of physical disturbance of the environment allows small morphological features of the seafloor to persist for long periods (e.g., Gage, 1996).

In this oligotrophic world small organisms far outnumber larger ones (e.g., Gage and Tyler, 1991; Gage, 1996). Abundant among the small life forms are the eukaryotic, unicellular foraminifera, many of which form a shell or test from organic matter, secreted calcium carbonate, or agglutinated sedimentary particles. Foraminifera are one of the most ecologically important groups of marine heterotrophic protists. Their history goes back to the Early Cambrian (Pawlowski et al., 2003), and they occur throughout the oceans, even in the deepest trenches (Todo et al., 2005). Species abundant in the fossil record are characterized by robust calcium carbonate or agglutinated tests, and are dominantly between 0.1 and 1 mm in size, with most forms in the meiofauna (0.1-0.3 mm). Some delicate agglutinated taxa, the komokiaceans, form a branching, tubular system, typically 1-5 mm across (Gooday et al., 1997), and are classified among the macrofauna of the deep sea.

At depths greater than ~1000 m, foraminifera constitute more than 50% of the total eukaryotic biomass, with estimates of >90% at depths >2000 m in some regions (Gooday et al., 1992, 1998). Their assemblages are highly diverse: ~9000–10,000 living species have been described, with species determinations based on test morphology and composition (e.g., Goldstein, 1999). The shelled species are much better known than the naked (Pawlowksi et al., 1999) or organic-walled (soft-shelled) species, most of which have not yet received formal species names (e.g., Cedhagen et al., 2002). Studies of genetic material (e.g., Pawlowski and Holzmann, 2002) suggest that biological species may be more numerous than morphological species, with—as in other marine invertebrates—the few studied groups of foraminifera containing cryptospecies (e.g., Gage, 1996).

Many of the morphological species are cosmopolitan in the present-day oceans. Benthic foraminifera move at speeds of only micrometers per hour (e.g., Kitazato, 1988; Gross, 1998; 2000), and almost certainly could not move at the speed suggested by the timing of first appearance of some species (e.g., *Cibicidoides wuellerstorfi*) in various oceans (Thomas and Vincent, 1987, 1988). Propagules formed during reproduction may be easily transported by ocean currents (Alve, 1999; Alve and Goldstein, 2003) and assist in the dispersal of species as well as in maintaining gene flow between distant populations.

In such a large habitat, physico-chemical parameters do not change rapidly over the whole habitat, and large-scale, isolating barriers are absent (Gage, 1996). The easily transported propagules ensure that new populations will become established at locations distant from existing ones as soon as environmental conditions are favorable, so that disturbed regions become recolonized quickly (Kuhnt, 1992; Hess and Kuhnt, 1996; Hess et al., 2001; Alve and Goldstein, 2003). Under such circumstances, one would expect morphological species to have relatively long species lives, as indeed observed in deep-sea benthic foraminifera, which have average species lives of ~15 m.y. (Culver, 1993). Some common Recent morphological species, e.g., *Oridorsalis umbonatus*, have persisted since at least the Late Cretaceous (Kaiho, 1998).

Thus a major question is what caused mass extinctions in the deep oceans: What type of environmental disturbance could be so all-encompassing, major, and rapid that cosmopolitan deepsea species would suffer mass extinction, without the possibility to migrate vertically or horizontally and to repopulate from refugia? In this paper I use deep-sea benthic foraminifera, which of all deep-sea organisms have the most abundant fossil record, to probe this question; emphasis is on assemblages dominated by forms with secreted CaCO<sub>2</sub> tests and agglutinated forms with CaCO<sub>2</sub> cement, which in the present oceans occur at depths between several hundreds and ~4000–4500 m with the exception of the polar oceans (Gooday, 2003). I review our knowledge of present deep-sea benthic foraminiferal ecology, give an overview of deep-sea faunal assemblages through the Cenozoic, and discuss the decoupling between mass extinctions in the pelagic and benthic realms at both the Cretaceous-Paleogene and the Paleocene-Eocene boundaries (Thomas, 1990b; Kaiho, 1994a).

## RECENT DEEP-SEA BENTHIC FORAMINIFERA

Historically, benthic foraminifera have been studied more by paleontologists and geologists than by biologists, because of their abundant fossil record and economic use in petroleum exploration (e.g., Cushman, 1940). Paleontological study of deep-sea benthic foraminifera intensified with the beginning of scientific piston coring expeditions after World War II (e.g., Phleger et al., 1953), and of deep-sea drilling in the late 1960s (e.g., Berggren, 1972). At that time, little was known about the biology of foraminifera in general and deep-sea forms specifically, so that early studies consisted mainly of taxonomic descriptions and contained little interpretation of ecological or paleoceanographic information. Only recently, and specifically since such research programs as the Joint Global Ocean Flux Studies in the 1980s, have we learned more about the ecology of living foraminifera (e.g., Murray, 1991; Sen Gupta, 1999a; Smart, 2002; Gooday, 2003) and about the processes through which foraminifera calcify their tests (e.g., Hemleben et al., 1986; Hansen, 1999; Erez, 2003; Toyofuku and Kitazato, 2005). Even now, however, we are still ignorant of much of their biology and ecology, and paleoceanographic interpretation of deepsea benthic assemblages remains difficult (e.g., van der Zwaan et al., 1999; Murray, 2001; Jorissen et al., 2007).

Benthic foraminifera are abundant deep-sea organisms, one of the principal eukaryote forms of life in the deep ocean, and constitute a large proportion of the eukaryotic deep-sea benthic biomass (e.g., Gooday, 1999, 2003). Like other deep-sea benthic organisms, they are locally highly diverse in normal marine environments, with more than 100 morphological species within relatively small sediment samples (e.g., Gooday, 1999; Gooday et al., 1998), but we do not know how this locally high diversity translates into regional diversity. As for other deep-sea biota, we do not truly understand why there is such high species richness among organisms many of which are deposit feeders that rely on organic detritus, in an environment where structural variety is

apparently lacking in the endless tracts of sediment on the seafloor (Gage, 1996; Levin et al., 2001; Snelgrove and Smith, 2002; Rex et al., 2005). The role of environmental patchiness as described above is not yet well understood,, and neither is the contribution of lithoautotrophic prokaryotes to the overall oceanic carbon cycle and environmental patchiness on the seafloor (e.g., Dixon and Turley, 2001; Herndl et al., 2005).

Since the 1970s, benthic foraminiferal assemblages have been used to derive information on the deep-sea environment of the geological past, with early papers interpreting Atlantic foraminiferal assemblages as reflecting the water-mass structure of that ocean (Streeter, 1973; Schnitker, 1974; Lohmann, 1978). Subsequent research looking for such linkages in different oceans and for different times was not entirely successful (e.g., Mackensen et al., 1995); and the development of transfer functions to derive quantitative expressions in which aspects of deep-sea benthic foraminiferal assemblages could be used as proxy for environmental parameters has proven difficult (van der Zwaan et al., 1999). This difficulty is probably explained by the fact that deepsea benthic foraminiferal assemblages are influenced by a combination of many parameters varying at different temporal and spatial scales and in many cases not independently from each other (e.g., Schnitker, 1994; Levin et al., 2001; Murray, 2001). Benthic foraminiferal proxies, many of which were reviewed by Gooday (2003) and Jorissen et al., 2007, include bathymetry (e.g., Hayward, 2004), organic matter flux, and oxygen concentrations in bottom and pore waters (e.g., Loubere, 1991, 1994, 1996; Kaiho, 1994b, 1999; Schmiedl et al., 1997, 2000); location and motion of redox fronts (with possibly related populations of Archaea and Bacteria) through the sediments (e.g., Fontanier et al., 2002, 2005); sediment type, temperature, bottom water chemistry (e.g., carbonate undersaturation, Bremer and Lohmann, 1982), hydrography (e.g., current flow; Schoenfeld, 2002), and hydrostatic pressure; and difficult-to-quantify parameters such as seasonality of the flux of organic matter, and relative amounts of labile and refractory organic matter (e.g., Gooday, 1988, 2002; Smart et al., 1994; Thomas et al., 1995; Loubere, 1998; Loubere and Fariduddin, 1999; Moodley et al., 2002; Fontanier et al., 2003). A strong correlation between benthic assemblages and one parameter is usually found only in extreme environments where organisms are strongly influenced by one limiting parameter, such as, for instance, severe dysoxia (low oxygen levels) to anoxia (lack of oxygen) (e.g., Bernhard, 1986; Sen Gupta and Machain-Castillo, 1993; Bernhard et al., 1997; Moodley et al., 1998).

Oxygen depletion resulting from organic enrichment is much more common along continental margins than on abyssal plains (e.g., Levin, 2003; Helly and Levin, 2004). Continental slopes and rises differ from abyssal plains because they are topographically complex and are more commonly subjected to vigorous currents and mass movements (e.g., turbidity currents, debris flows). Primary productivity along continental margins is higher overall than in open ocean, because of the prevalence of coastal upwelling in addition to nutrient discharges by rivers (e.g., Berger et al., 1988; Levin, 2003). On continental margins sedimentation rates

are higher, sediments are more heterogeneous, and food particles may be supplied not only from primary productivity in the overlying waters but also by lateral transport of usually more refractory organic matter (e.g., Fontanier et al., 2005).

Bottom- and pore-water oxygenation is usually inversely related to the flux of organic matter, because the oxidation of abundant organic matter causes the low oxygen conditions or even absence of oxygen that is common in areas of upwelling (e.g., Bernhard and Sen Gupta, 1999; Levin, 2003; Helly and Levin, 2004). Recent field and laboratory research focuses on these two inversely related parameters, the flux of organic matter (food) to the seafloor and the oxygen concentrations in bottom water and pore waters (e.g., Jorissen et al., 1995, 2007; Ohga and Kitazato, 1997; Schmiedl et al., 2000; Moodley et al., 1998; Gooday and Rathburn, 1999; Loubere and Fariduddin, 1999; van der Zwaan et al., 1999; Jorissen and Rohling, 2000; Moodley et al., 2000). It seems reasonable that food is an important limiting factor for deep-sea benthic foraminifera outside upwelling regions, especially on abyssal plains and along seamounts, because pelagic surface ecosystems are already severely nutrient limited if compared to, for example, terrestrial ecosystems (e.g., Tappan, 1986), and only a very small fraction of primary produced material reaches the bottom of the oceans (e.g., Smith et al., 1997).

The interplay of the two interrelated factors, oxygen availability and food supply, and their effects on the benthic faunal assemblage and its position within the sediments was discussed by Jorissen et al. (1995) in the "TROX-model," and modified and refined by various authors (Jorissen et al., 1998; Jorissen, 1999; Fontanier et al., 2002; and Gooday, 2003). In this model, microhabitat occupancy (the places where foraminifera live within the sediment) is correlated to the availability of food and oxygen: in a continuum of increasing food supply from oligotrophic through mesotrophic to eutrophic, oxygen levels are negatively correlated to food supply. At the oligotrophic extreme, populations are mainly limited by food, with a "critical food level" at shallow depths (a few centimeters). At the eutrophic extreme, populations are limited by oxygen levels, with a critical oxygen level finally reaching the sediment-water interface or even moving into the water column when bottom waters become anoxic.

In oligotrophic settings (e.g., abyssal plains) foraminifera are highly concentrated in the uppermost levels of the sediment: most food particles are used up by organisms dwelling close to the sediment-water interface, very little organic matter is buried in the sediment except for that worked down by bioturbating organisms such as echiuran worms, and pore waters are well oxygenated. As the food supply increases, epifaunal to shallow infaunal forms use only part of the food. The remainder of the food is buried to greater depths, so that species can live and feed in the sediment, at depths ranging from epifaunal to shallow infaunal (0–1.5 cm), to intermediate infaunal (1.5–5.0 cm), to deep infaunal (5–10 cm). The deepest level of occurrence is limited either by the food available (toward the oligotrophic part of the continuum) or by the low oxygen levels (toward the eutrophic end of the continuum). The highest species diversity occurs in

mesotrophic regions, with co-occurrence of epifaunal through deep infaunal forms (Fig. 1 in Gooday, 2003).

Epifaunal and infaunal groups may differ in, and thus be recognized by, their overall test morphology (e.g., Corliss, 1985; Corliss and Chen, 1988; Thomas, 1990a; Kaiho, 1991), but there is some confusion about the use of the terms "epifaunal" and "infaunal." The above authors used the term "epifaunal" for foraminiferal species living on the surface and in the uppermost 0-1 cm sediment. In soft sediments, the sediment-water interface is not sharply defined, and living exactly at this interface is difficult to impossible. Buzas et al. (1993) pointed out that species within the top 1 cm of sediment are actually living within the sediment because many foraminifera are much smaller than 1 cm, and thus should be called "shallow infaunal." Later publications tend to not use the word "epifaunal," unless indicating species such as *Cibicidoides wuellerstorfi*, which prefer to live on objects sticking out above the sediment-water interface (e.g., Fig. 3 in Altenbach and Sarnthein, 1989).

In general, benthic foraminifera with plano-convex, biconvex, and rounded trochospiral, tubular, and coiled-flattened tests have been observed be epifaunal to shallow infaunal. Foraminifera living in the deeper layers of the sediment have cylindrical or flattened tapered, spherical, rounded planispiral, flattened ovoid, globular unilocular, or elongate multilocular tests. For many taxa, however, the relation between test morphology and microhabitat has not been directly observed but is extrapolated from data on other taxa (e.g., Jorissen, 1999). In one of the few studies evaluating the correlation between test morphology and microhabitat statistically, such assignments for modern foraminifera were shown to be accurate only ~75% of the time (Buzas et al., 1993).

A matter of debate is the importance of the food flux versus that of oxygenation in determining the foraminiferal assemblages, as reviewed most recently by Gooday (2003). Most authors agree that in generally oxygenated conditions (i.e., oxygen concentrations above ~1mg/L) food is the more important determinant (e.g., Rathburn and Corliss, 1994; Morigi et al., 2001), whereas Kaiho (1994b, 1999) places more importance on oxygen levels in bottom waters. Several authors (as reviewed in Gooday, 2003) agree that the boundary between more oligotrophic and more eutrophic regions is at about a flux level of 2–3 g C<sub>org</sub> m<sup>-2</sup>. The generally more eutrophic continental margins contain assemblages with more abundant infaunal species, including species belonging to the genera *Bolivina*, *Bulimina* and *Uvigerina*, and these species are considered indicative of eutrophic conditions.

In detail, and on short temporal and small spatial scales, the situation is considerably more complex than given in the TROX model (e.g., Linke and Lutze, 1993). Different foraminiferal species have different food preferences (e.g., Lee, 1980; Goldstein and Corliss, 1994; Heinz et al., 2002; Suhr et al., 2003). Species react differently to food pulses, with some species reacting rapidly and opportunistically by fast reproduction (e.g., Altenbach, 1992; Linke et al., 1995; Ohga and Kitazato, 1997; Moodley et al., 2000, 2002), especially species that feed on fresh phytodetritus (Gooday, 1988, 1993; Moodley et al., 2002; Suhr et al., 2003),

whereas other species grow more slowly (Nomaki et al., 2005). Many species do not permanently live at the same depth below the sediment-water interface, but move vertically through the sediments (e.g., Kaminski et al., 1988; Linke and Lutze, 1993; Bornmalm et al., 1997; Ohga and Kitazato, 1997; Gross, 1998; Gooday and Rathburn, 1999; Jorissen, 1999; Gross, 2000; Fontanier et al., 2002; Geslin et al., 2004), either reacting directly to food pulses (Altenbach, 1992; Linke et al., 1995; Heinz et al., 2002), or following pore-water oxygen gradients, which define different redox levels characterized by specific bacterial-archaeal populations (Moodley et al., 1998; Gross, 1998, 2000; Geslin et al., 2004).

Benthic foraminiferal proxies have been used extensively in an attempt to reconstruct export productivity (e.g., Altenbach et al., 1999). Proxies for primary productivity include the Benthic Foraminiferal Accumulation Rate (BFAR; Herguera and Berger, 1991) and the more statistically complex method of Loubere (1994, 1996). The approach appears to give good results mainly in well-oxygenated sediments where no carbonate dissolution occurs, but the validity of the quantitative calculation may be questionable when there is variation in the type of organic matter deposited (e.g., Guichard et al., 1997). The correlation between BFAR and export productivity may not be linear in the presence of opportunistically blooming, phytodetritus-exploiting species (Schmiedl and Mackensen, 1997). The fact that in many regions there is a significant correlation between benthic foraminiferal accumulation rate and primary productivity in surface waters, however, indicates that present deep-sea faunas receive most of their food (directly or indirectly) from photosynthetic primary producers.

Using benthic foraminifera to reconstruct export productivity can be problematic because such a proxy must be calibrated in the present oceans, where the correlation between export productivity and food arriving at the seafloor is not well known quantitatively. The single-celled algae (including prokaryotes, Kolber et al., 2000) at the base of the pelagic food chain are not efficiently deposited to the seafloor as single particles. For efficient transfer, material must be aggregated in larger particles (marine snow; e.g., Turley, 2002), in sticky, seasonally produced phytodetritus (e.g., Jackson, 2001; Beaulieu, 2002) in which the "stickiness" increases by the exudation by phytoplankton of polysaccharides in Transparent Exopolymer Particles (TEP; Engel et al., 2004), in diatom mat aggregates (e.g., Kemp et al., 1995, 2000), in fecal pellets of zooplankton or nekton, ballasted by siliceous and carbonate tests (e.g., François et al., 2002; Klaas and Archer, 2002) or by terrigenous dust (Ittekkot, 1993), or in tunicate feeding structures (Robison et al., 2005). Such aggregated food reaches the deep-sea floor in a few weeks and contains the labile, fresh organic material that is used preferentially by some benthic foraminifera (e.g., Gooday, 1988, 1993, 2002; Ohga and Kitazato, 1997; Suhr et al., 2003). Only a very small fraction of the primary produced biomass reaches the seafloor (0.01%-1.0%; e.g., Murray et al., 1996), and there is no linear correlation between productivity and flux below 2000 m at high productivities (>200 gC m<sup>-2</sup>yr<sup>-1</sup>) (Lampitt and Antia, 1997). There is a discrepancy between measured fluxes of sinking particulate organic matter and food demand (sediment community oxygen consumption), with the fauna apparently consuming more food than is supplied, as measured in the Pacific Ocean (Smith and Kaufmann, 1999; Smith et al., 2002) and as averaged over the world's oceans (Del Giorgio and Duarte, 2006).

Some authors argue that high seasonality results in high efficiency of transport to the seafloor (Berger and Wefer, 1990), whereas others argue the reverse (François et al., 2002). In addition, there is no agreement whether carbonate or siliceous tests are more efficient in ballasting organic matter (compare François et al., 2002, and Klaas and Archer, 2002, with Katz et al., 2005), and whether dust, carbonate, or silica tests function as ballast for organic matter at all (Passow, 2004). Increased supply of calcareous tests intuitively appears to lead to increased ballasting, but investigations of *Emiliania huxleyi* blooms under high atmospheric pCO<sub>2</sub> levels have documented increased transport of organic matter to the seafloor with less calcification, because the production of the sticky TEPs increases under such conditions (Delille et al., 2005). Locally, organic matter may be supplied mainly by lateral transport (e.g.,, Fontanier et al., 2005). Lithoautotrophic organic matter, which is produced in situ on the seafloor or in overlying waters below the photic zone (e.g., Karner et al., 2001; Herndl et al., 2005; Bach et al., 2006), could add to the overall food supply even outside the direct environment of hydrothermal vents or cold seeps. Bacterial oxidation of methane in hydrothermal plumes in the present oceans contributes an amount of organic carbon up to 150% that of the surface-produced organic matter reaching the depth of the plume (2200 m) in the northeast Pacific (Roth and Dymond, 1989; de Angelis et al., 1993).

In view of these uncertainties about food transfer to the deep-sea in the present oceans, we are uncertain regarding the quantitative correlation between present foraminiferal parameters and primary productivity in the photic zone. Because only such a minute fraction of primary produced organic matter reaches the seafloor, relatively small changes in efficiency of this transfer may have a major impact on the amount of food reaching benthic assemblages, even at constant productivity (see also Katz et al., 2005).

### CENOZOIC BENTHIC FORAMINIFERAL FAUNAS

In contrast to planktic foraminifera, deep-sea benthic foraminiferal species have, on average, long species lives, and thus cannot be used for detailed stratigraphic subdivision of geological time: they are not good "guide fossils" (e.g., Boltovskoy, 1980, 1987; van Morkhoven et al., 1986; Tappan and Loeblich, 1988; Thomas, 1992a; Culver, 1993). The majority of modern calcareous smaller benthic foraminifera in the deep oceans belong to the orders Rotalida and Buliminida (Sen Gupta, 1999b), which became common in the deep oceans gradually, after the Cenomanian-Turonian Oceanic Anoxic Event, with many common genera present from the Campanian (Kaiho, 1994a, 1998).

These taxa thus became common in the deep oceans during the later part of the "Mesozoic Marine Revolution," a time of reorganization of ecosystems and evolution of modern forms of many marine animals and eukaryotic plankton (e.g., Vermeij, 1977; Bambach, 1993; Katz et al., 2005). The deep-sea benthic foraminifera of the later Campanian and the Maastrichtian contain many components that persist in Paleocene faunas, including common species such as *Nuttallides truempyi* and *Stensioeina beccariiformis* (e.g., Cushman, 1946; van Morkhoven et al., 1986; Thomas, 1990b, 1992a; Kaiho, 1994a, 1998; Alegret and Thomas, 2001). Benthic foraminifera did not suffer significant extinction across the Cretaceous- Paleogene boundary (review by Culver, 2003): their most severe extinction of the Cenozoic occurred at the end of the Paleocene (review by Thomas, 1998).

Assemblage zones for Cenozoic bathyal and abyssal faunas have been recognized for the southern oceans (Thomas, 1990a), for the Indian Ocean (Nomura, 1991, 1995), and for the global oceans (Berggren and Miller, 1989). These zones can be simplified to four Cenozoic faunas (Miller et al., 1992; Thomas, 1992a) (Fig. 1): (1) a "Cretaceous Fauna," which survived from the Late Cretaceous and suffered abrupt extinction at the end of the Paleocene; (2) an early-middle Eocene "Paleogene fauna," which underwent a gradual but severe turnover (E/O) through the late Eocene and earliest Oligocene (Corliss, 1981; Thomas, 1992a,

1992b; Thomas and Gooday, 1996); (3) an Oligocene–early Miocene "Transitional Fauna," which underwent a gradual turnover (mMIO) in the middle Miocene (Woodruff and Douglas, 1981; Thomas, 1986; Woodruff and Savin, 1989); and (4) the "Modern Fauna." An additional transition (mPL) was recognized in the middle Pleistocene (ca. 1.2–0.6 Ma), with the extinction of many cylindrical species having complex (e.g., dentate, cribrate, lunate) apertural shapes (Weinholz and Lutze, 1989; Schoenfeld, 1996; Hayward, 2001, 2002; Kawagata et al., 2005).

The three gradual benthic foraminiferal faunal turnovers (E/O, mMIO, mPL) are similar in paleoceanographic setting: the first two occurred during periods of global cooling and growth of polar ice sheets (e.g., Zachos et al., 2001), and the last one during the period of intensification of Northern Hemisphere glaciation (Zachos et al., 2001; Tziperman and Gildor, 2003). During all three turnovers there was a loss of "cylindrical" species, mainly uniserial or elongate biserial, belonging to the stilostomellids, pleurostomellids, or uniserial lagenids, some of the latter group surviving to today (e.g., Thomas, 1986; Hayward, 2001, 2002; Kawagata et al., 2005). Many of these cylindrical species (including all stilostomellids) became extinct during the Mid Pleistocene Revolution (so that we have no information on their ecology), after decreasing in abundance during the Eocene-Oligocene and middle Miocene turnovers (Fig. 2). These cylindrical species

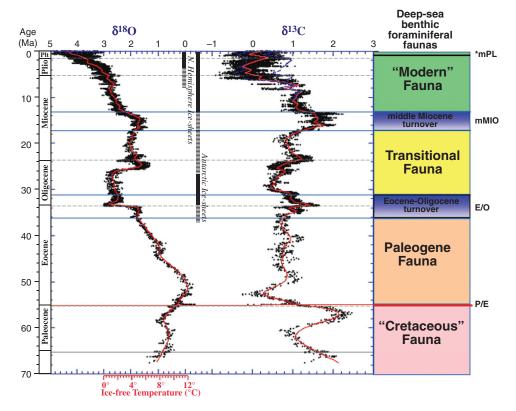


Figure 1. Cenozoic deep-sea benthic foraminiferal faunas (modified after Thomas et al., 2000) as compared with the deep-sea carbon and oxygen isotopic record (Zachos et al., 2001). \*mPL—Mid-Pleistocene benthic foraminiferal turnover, also known as the *Stilostomella* extinction (Hayward, 2001). P/E—Paleocene/Eocene benthic foraminiferal extinction.

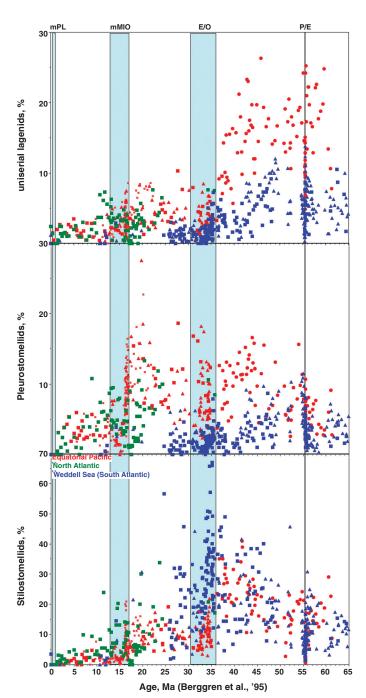


Figure 2. Relative abundance of cylindrical taxa during the Cenozoic. The vertical blue bars indicate the periods of faunal turnover (Fig. 1). P/E—Paleocene/Eocene benthic foraminiferal extinction. E/O—Eocene/Oligocene faunal turnover. mMIO—Middle Miocene faunal turnover. mPL—Middle Pleistocene faunal turnover. Data are compiled from DSDP/ODP Sites in the equatorial Pacific, with ages recalculated according to Berggren et al., 1995. Red—Site 865 (Thomas, 1998, unpublished data); Sites 573, 574, 575 (Thomas, 1985). Blue—Weddell Sea Sites 689, 690 (Thomas, 1990a). Green—North Atlantic Sites 608, 610 (Thomas, 1987; see also Thomas and Gooday, 1996). Note that only some groups of the uniserial lagenids became extinct in the middle Pleistocene, with several surviving until today.

may have lived infaunally and reflect a relatively high food supply: their abundances correlate positively with those of genera that in present oceans are indicative of high food and/or low oxygen (e.g., *Bulimina*, *Uvigerina*, *Bolivina*) in the North Atlantic (Kawagata et al., 2005).

There are biogeographical differences between the various cylindrical taxa (Fig. 2). Uniserial lagenids were more abundant at low latitudes and middle-upper bathyal depths, and decreased in abundance strongly in the late Eocene, whereas the pleurostomellids did so mainly in the middle Miocene. Stilostomellids were more abundant at high latitudes, especially in the late Eocene, and decreased in both the Eocene-Oligocene and the middle Miocene turnovers.

As a result of these three turnovers, Recent open-ocean deepsea faunas (away from continental margins) differ strongly from middle Eocene and older ones (e.g., Boltovskoy, 1984, 1987; Miller et al., 1992; Thomas et al., 2000), which lived in "greenhouse" oceans that were 10-12 °C warmer than the present oceans (e.g., Zachos et al., 2001). The Eocene and older faunas living remote from the continents resemble present continental-margin faunas in common morphotypes: high percentages of high food/low oxygen indicator genera, cylindrical taxa, and taxa in the Order Buliminida (Thomas et al., 2000). These "greenhouse" faunas contained only very rare phytodetritus-using species (e.g., Epistominella exigua), which are common in present open-ocean settings (e.g., Gooday, 2003). Such phytodetritus-using species bloom opportunistically when fresh, labile organic material reaches the seafloor, and they rapidly increased in abundance during the E/O turnover. In the middle Miocene they became common even in the equatorial Pacific (Thomas, 1985; Thomas and Gooday, 1996; Thomas et al., 2000). Miliolid taxa earlier had become common at neritic depths, and migrated into the deep oceans during the middle Miocene turnover (Thomas, 1986; 1992a), when the suspensionfeeding Cibicidoides wuellerstorfi evolved, with a first appearance slightly earlier in the Pacific than in the Atlantic (Thomas and Vincent, 1987). At greater depth and at high latitudes (close to the lysocline), the relative abundance of Nuttallides umbonifera (a species seen as indicative of corrosive bottom waters and/or oligotrophy) strongly increased in abundance during the E/O turnover (Thomas, 1992a; Thomas et al., 2000).

The modern assemblages typical for seasonal delivery of fresh phytodetritus to the seafloor had no early Paleogene counterpart: bentho-pelagic coupling, in which labile organic matter is supplied in seasonal pulses, may have originated or intensified with the establishment of the Antarctic ice sheet in the earliest Oligocene (Zachos et al., 2001), when stratification of the oceans increased (e.g., Schmidt et al., 2004), seasonality of productivity increased (e.g., Thomas and Gooday, 1996), the importance of diatoms as primary producers increased (Katz et al., 2004), the size of diatoms increased (Finkel et al., 2005), and fresh phytodetritus (arriving at the seafloor only weeks after having been produced) became an important part of the food delivered to the deep-sea benthos. Early Paleogene deep-sea benthic foraminiferal assemblages may thus have differed from modern ones by not having the niche of

"phytodetritus species" filled. The Paleogene assemblages contained mainly deposit feeders (as defined by Goldstein and Corliss, 1994), with different niches defined by their location with regard to redox fronts, the presence or absence of xenophyophoran tests, and other differences at a small spatial scale. In this view, the E/O turnover represents an important, structural change in deep-sea faunas, with modern-type assemblages becoming established (Boltovskoy, 1984, 1987; Thomas et al., 2000).

The Eocene/Oligocene, middle Miocene, and middle Pleistocene benthic foraminiferal faunal turnovers occurred during periods of global cooling, and represent subsequent but similar steps during which the open-ocean faunas gradually took on their modern composition, losing various groups that we consider to indicate either a high food supply or low oxygenation (Kaiho, 1991; Kawagata et al., 2005), or a less seasonally pulsed overall food supply (Thomas and Gooday, 1996; Thomas et al., 2000; Thomas, 2003). In these speculations it should not be forgotten that morphotype assignments are problematic in the present oceans (Buzas et al., 1993), and thus even more so for extinct species.

The apparent loss of high-food species during global cooling presents a paleoceanographic problem, because cooling, increasingly vigorous ocean circulation, and upwelling, possibly in addition to more vigorous chemical weathering and delivery of nutrients to the oceans, have been thought to induce increased oceanic productivity, (e.g., Brasier, 1995a, 1995b; Katz et al., 2004; Finkel et al., 2005). The problem is exacerbated because in the early Paleogene deep-water temperatures were ~10°C higher than today, so that metabolic rates of foraminifera were higher by as much as a factor of 2 (e.g., Hallock et al., 1991; Gillooly et al., 2001), thus requiring twice as much food in order to keep the same faunal structure. Research on modern faunas does not support the hypothesis (Kaiho, 1991) that the faunal change in the late Eocene-Oligocene resulted mainly from increased oxygenation, because benthic foraminifera do not appear to be influenced by oxygenation at the levels reconstructed for these times (e.g., Gooday, 2003).

It seems improbable that export productivity in the middle Eocene and earlier was more than twice as high as at present (e.g., Brasier, 1995a, 1995b), but the efficiency of food transfer to the seafloor (as discussed above for the present oceans) may very well have differed in the "greenhouse" oceans, as suggested by the proposal that a larger fraction of organic matter was preserved in Paleogene sediments (Kump and Arthur, 1997). In view of our lack of understanding of food transfer in the present oceans, we cannot be certain about such processes in the "greenhouse" oceans. Ecosystem modeling does not clearly answer whether warming would result in higher or lower net global productivity (Sarmiento et al., 2004), or export productivity (Laws et al., 2000). Food-web structure would probably be different in a warmer world (e.g., Petchey et al., 1999) without polar sea ice (Loeb et al., 1997), and the effects of such changes in ecosystems structure are not understood. We can speculate on several, not mutually exclusive, possibilities (see also Thomas et al., 2000; Thomas, 2003):

- 1. The ocean circulation may have been not just quantitatively but also qualitatively different from that in the present oceans, with 'greenhouse' oceans dominated by eddy rather than gyral circulation (Hay et al., 2005), or increased hurricane activity and vertical mixing, resulting in increased poleward heat transport (Emanuel, 2001, 2002). Such different circulation patterns might have resulted in more efficient transfer of food to the seafloor as the result of more extensive vertical water motion and more vigorous deep vertical mixing. Emanuel's (2001) discussion argues for increased openocean upwelling, thus less difference in primary productivity between continental margins and open ocean, as supported by the benthic foraminiferal evidence.
- 2. Higher temperatures of the oceans could have resulted in lower oxygenation, thus in less degradation of organic matter. This does not appear to be probable because there is no significant correlation between oxygenation and organic matter preservation in the present oceans (e.g., Hedges and Keil, 1995; Kristensen et al., 1995). In addition, present deep-sea faunas in relatively warm oceans (e.g., the Red Sea) are oligotrophic in character (e.g., Thiel et al., 1987; Edelman-Furstenberg et al., 2001).
- 3. Higher temperatures would result in higher metabolic rates for bacteria, which determine organic matter degradation and transformation, as well as lithoautotrophic production. More active bacteria could have resulted in a more active "bacterial loop," more conversion of dissolved organic carbon into particulate organic carbon, thus enhanced food supply for zooplankton, delivering more food (fecal pellets) to the seafloor (e.g., Jannasch, 1994; Verity et al., 2002). Alternatively, higher bacterial activity could mean higher use of refractory carbon, and increase in bacterial biomass that can be taken in by benthic foraminifera. In addition, increasing temperatures lead to the dominance of different bacterial groups, producing different organic compounds (Weston and Joye, 2005), for which different groups of foraminifera might have a preference.
- 4. Dominant "greenhouse" ocean primary producers differed from those in the present "icehouse" ocean: diatoms strongly increased in importance and size after the end of the Eocene (e.g., Katz et al., 2004; Finkel et al., 2005). Many diatoms produce mucus that causes coagulation of organic matter; thus one would expect more diatom productivity to result in more rapid transfer of organic matter to the seafloor. François et al. (2002) and Klaas and Archer (2002), however, argue that transfer is less efficient in diatom-dominated systems than in carbonate (calcareous nannofossil) dominated systems. If this was true for the early Paleogene, food transfer could have been more efficient due the greater prevalence of calcareous primary producers.
- 5. Under the higher pCO<sub>2</sub> levels that may have been present in the atmosphere in the Paleogene (Zachos et al., 2001; Pagani et al., 2005) calcareous nannoplankton may have calcified less in the more acid oceans (Feely et al., 2004; Orr et al., 2005), unexpectedly leading not to decreased deposition of organic

- matter because of decreased carbonate ballasting, but to increased exudation of sticky polysaccharides and increased deposition of organic carbon (Delille et al., 2005).
- 6. In the Paleogene, the contribution to the seafloor food supply by in situ lithoautotrophic productivity was larger (Thomas, 2003). Benthic foraminifera living in cold-seep areas are not taxonomically different from high-food/low oxygen species (Rathburn et al., 2000; Bernhard et al., 2000, 2001; Barbieri and Panieri, 2004), and we thus cannot distinguish overall high food supply from supply by chemosynthesis. The higher temperatures could have speeded up metabolism of bacteria, resulting in increased methane production at the lower oxygenation, possibly in combination with higher delivery of organic matter to the seafloor. They could also have led to production of more labile compounds by bacteria, which foraminifera can take up more easily (Weston and Joye, 2005).
- 7. The hypothesis that benthic foraminiferal assemblages indicate a higher overall food supply to the seafloor is incorrect: what is really indicated is a less seasonal delivery of organic material in the early Paleogene (e.g., Thomas and Gooday, 1996; Ohkushi et al., 1999). The abundant occurrence of phytodetritus species apparently does not indicate overall levels of primary productivity, but rather a strongly seasonal delivery of food (e.g., Gooday, 2003). Such a strongly seasonal food supply can be used only by species that can rapidly and opportunistically react, possibly causing the gradual demise of species that may have been specialized detritus feeders, with their complex apertural structures directing pseudopodial flow.

## BENTHIC FORAMINIFERA AT THE CRETACEOUS-PALEOGENE BOUNDARY

Most earth scientists accept that the end-Cretaceous mass extinction was caused at least in part by the impact of a meteorite with a diameter of ~10 km (Alvarez et al., 1980) on the northern Yucatán peninsula (Hildebrand et al., 1991). Deep-sea benthic foraminifera are among the survivors. Until recently, net extinction of benthic foraminifera was alleged to have been more severe in shallower waters (e.g., Thomas, 1990b; Kaiho, 1992, 1994a; Coccioni and Galeotti, 1998), but the excellent review by Culver (2003) documents that shallow-dwelling species were not more severely affected than deeper-dwelling ones. Benthic foraminiferal assemblages underwent temporary changes in community structure in calcareous species (Culver, 2003) as well as in agglutinated taxa (e.g., Kuhnt and Kaminski, 1996; Culver, 2003; Bak, 2005; Kaminski and Gradstein, 2005). These changes in community structure varied geographically and bathymetrically (e.g., Coccioni and Galeotti, 1998; Alegret and Thomas, 2005) but did not result in significant net extinction.

At locations relatively close to the impact location, e.g., in Mexican sections (Alegret and Thomas, 2001; Alegret et al., 2001) and in the northwestern Atlantic (Alegret and Thomas, 2004), the record is interrupted by slump-beds containing alloch-

thonous neritic foraminifera, so that detailed faunal records across the boundary cannot be obtained. At other locations, e.g., in the Caravaca and Agost sections in Spain (Coccioni et al., 1993; Coccioni and Galeotti, 1994; Kaiho et al., 1999; Alegret et al., 2003), dark clay layers contain low-diversity, high food/ low oxygen assemblages, indicative of low oxygen conditions. In the equatorial Pacific, assemblages and benthic foraminiferal accumulation rates indicate a short-time increase in food delivery, but evidence for low oxygen conditions is weak (Alegret and Thomas, 2005). Recovery of faunas, i.e., of diversity and abundance of infaunal taxa, varied at different locations, from 100 to 300 k.y. (Alegret and Thomas, 2005). This paper will not address the regionally variable patterns of assemblage composition after the Cretaceous-Paleogene boundary, except to mention that there is no agreement on the detailed environmental interpretation of the generally low-diversity assemblages occurring just after that boundary (see, e.g., discussions on the El Kef section by Speijer and van der Zwaan, 1996, and by Culver, 2003).

Most authors agree that the temporary faunal restructuring of benthic foraminifera was caused by the collapse of the pelagic food web (e.g., Thomas, 1990a, 1990b; Widmark and Malmgren, 1992; Coccioni et al., 1993; Kuhnt and Kaminski, 1996; Speijer and van der Zwaan, 1996; Peryt et al., 1997, 2002; Culver, 2003; Alegret et al., 2001, 2003, 2004; Alegret and Thomas, 2001, 2004, 2005). It is difficult to understand, however, how such relatively minor and reversible changes in benthic faunal assemblages could have been the response to a major, long-term collapse of oceanic productivity, with biological productivity low for hundreds of thousands to several millions of years after the asteroid impact, and the slow-down or even stop of the "biological pump" of organic matter to the seafloor ("Strangelove Ocean"). Evidence for such a "Strangelove Ocean" consists of the collapse of the gradient between benthic and planktic (foraminiferal and/or bulk carbonate) carbon isotope values (e.g., Arthur et al., 1979; Hsü et al., 1982; Hsü and McKenzie, 1985; Zachos and Arthur, 1986; Zachos et al., 1989).

The end-Cretaceous benthic foraminiferal assemblages may have been characterized by less intense bentho-pelagic coupling than present faunas (as argued above; Thomas et al., 2000), but even under such conditions they should have shown a more severe change in community structure than observed, if food supplies remained so extremely low for millions of years. At times of less intense bentho-pelagic coupling, most benthic foraminifera probably adopted some form of deposit-feeding lifestyle, and such a lifestyle has been argued to be a possible exaptation to survive an impact-driven productivity crash. Recent evidence does not support this hypothesis, however (Levinton, 1996; Jablonski, 2005), even though the wide geographic range of benthic foraminiferal genera might have predisposed them for survival (Jablonski, 2005)

More recently, it was proposed that productivity (in terms of biomass) recovered as soon as light returned after the impact, although the plankton diversity remained low and the transfer of organic matter to the seafloor remained limited (D'Hondt et al.,

1998; D'Hondt, 2005; Coxall et al., 2006). During this partial recovery, lasting several hundred thousand years, lower gradients of benthic-planktic carbon isotope values persisted because of a severe decrease in food transfer to the seafloor due to ecosystem reorganization (e.g., loss of fecal pellet producers as a result of the mass extinction; shift to smaller-celled primary producers) (D'Hondt et al., 1998; Adams et al., 2004).

The lack of significant extinction of benthic foraminifera does not agree with the "Strangelove Ocean" model, and favors instead a model in which productivity as well as food transfer to the seafloor recovered more quickly, and more fully, than proposed even in the "living ocean" model (D'Hondt et al., 1998; Adams et al., 2004; D'Hondt, 2005; Coxall et al., 2006). Calcareous nannoplankton suffered very high rates of extinction, but other primary producers such as diatoms did not (Kitchell et al., 1986), cyanobacteria may not have been affected (D'Hondt et al., 1998), and the dinoflagellate calcareous cyst Thoracosphaera bloomed opportunistically worldwide (e.g., Thierstein, 1981; Perch-Nielsen et al., 1982; Gardin and Monechi, 1998). Surviving phytoplankton could be expected to bloom as soon as light conditions allowed, because the extinction of calcareous nannoplankton lessened competition for nutrients. The blooms of opportunistic phytoplankton may not have been global, but they occurred locally or regionally and led to local or regional anoxia, as observed, for instance, in the Caravaca and Agost sections of southern Spain (Coccioni et al., 1993; Coccioni and Galeotti, 1994; Kaiho et al., 1999; Alegret et al., 2003). There is not enough evidence to fully evaluate the severity, geographic and depth extent of hypoxia/anoxia after the Cretaceous-Paleogene boundary, but the lack of benthic foraminiferal extinction contradicts evidence in favor of global anoxia (e.g., Kajiwara and Kaiho, 1992).

Transport of organic matter to the seafloor may have recovered faster than envisaged by D'Hondt et al., (1998). Coagulation of organic particles by sticky diatoms and cyanobacteria may have assisted in forming large particles for rapid deposition (see above; Jackson, 2001; Armstrong et al., 2001), and various methods of ballasting particles with biogenic silica or terrigenous dust may have remained effective, even with less biogenic carbonate available. If atmospheric pCO<sub>2</sub> levels were very high after the impact (Beerling et al., 2002), calcification of the few surviving calcareous nannofossils may have decreased, but decreased calcification may have led to increased delivery of organic matter to the seafloor because of increased formation of sticky polysaccharides (Delille et al., 2005; Engel et al., 2004).

If both productivity and food transfer to the deep seafloor recovered faster than previously assumed, the recovery of marine ecosystems would be similar to the rapid recovery postulated for terrestrial ecosystems (Beerling et al., 2001; Lomax et al., 2001). The lack of extinction of benthic foraminifera could then be understood, but the persistent collapse of benthic-planktic carbon isotope gradients must be explained. I suggest that this collapse may not necessarily reflect a lack of operation of the biotic pump.

As a first possibility, the lighter values in bulk carbonate and planktic foraminiferal tests, reflecting the carbon isotope values of total dissolved carbon in surface waters, may not reflect a drop in productivity. A negative carbon isotope anomaly has also been observed in terrestrial materials, indicating that a marine-productivity explanation is not sufficient (Arinobu et al., 1999; Arens and Jahren, 2000). The negative carbon isotope anomaly might have been caused by an input of light carbon in the surface ocean-atmosphere system (not penetrating into the deep sea), either as the result of biomass burning (Ivany and Salawitch, 1993) or methane liberation from dissociation of gas hydrates due to massive slumping on continental margins (Max et al., 1999; see also discussion in Alegret et al., 2003; Norris and Berger, 2003; Day and Maslin, 2005).

Alternatively, at least part of the surface isotope signal may reflect "vital effects" (e.g., Rohling and Cooke, 1999; Stoll and Ziveri, 2002; Maslin and Swann, 2005; Ziveri et al., 2003). The carbon isotope values reflecting isotope values of total dissolved carbon in surface waters must by necessity be measured on calcareous nannofossils (bulk records) and/or planktic foraminifera. Both groups underwent severe extinction, so that post- and pre-extinction records are derived from different species than the pre-extinction records. Post-extinction calcareous nannoplankton is dominated by bloom species such as *Thoracosphaera*, *Braarudosphaera* and *Biscutum* (Perch-Nielsen et al., 1982). Some of these taxa (*Thoracosphaera*) are calcareous dinoflagellates, and Cretaceous (Friedrich and Meijer, 2003) as well as Recent (Zonneveld, 2004) species of calcareous dinoflagellates have very light carbon isotope signatures.

Finally, the bulk record at some sites may be affected by diagenesis, which is common in low-carbonate sediments (e.g., Zachos et al., 2005). These three possibilities are not mutually exclusive, and the Cretaceous-Paleogene surface-bottom carbon isotope gradient collapse may reflect a more complex signal than one of collapsed productivity only.

# PALEOCENE/EOCENE BENTHIC FORAMINIFERAL EXTINCTION

It has long been known that a major extinction of deep-sea benthic foraminifera occurred at the end of the Paleocene. Cushman (1946) placed the Cretaceous-Paleogene boundary at the end of the Paleocene, because the total foraminifera (planktic + benthic) show a much larger species turnover at that time, being dominated by the numerous benthic species (though low numbers of specimens). The extinction was documented in Trinidad by Beckmann (1960), in Austria by von Hillebrandt (1962), and in Italy by Di Napoli Alleata et al. (1970) and Braga et al. (1975) (review by Thomas, 1998). The extinction was first described in detail by Tjalsma and Lohmann (1983), using data from drill holes in the Atlantic Ocean and Gulf of Mexico. The scope and rapidity of the extinction, however, was not realized in these earlier studies, mainly because detailed, high-resolution age models were lacking. The event was first described as a major, rapid extinction (duration <10 k.y.) by Thomas (1989, 1990a). It was coeval with an episode of extreme global warming now called the Paleocene-

Eocene Thermal Maximum (PETM), with temperature increases of up to 9-10 °C in high-latitude sea surface temperatures, ~4-5 °C in the deep sea and in surface waters in equatorial regions (Zachos et al., 2003; Tripati and Elderfield, 2004, 2005), ~5 °C on land at midlatitudes in continental interiors (e.g., Wing et al., 2005), and in the Artic Ocean (Sluijs et al., 2006). During this time, humidity and precipitation were high, especially at middle to high latitudes (e.g., Bowen et al., 2004, 2006; Pagani et al., 2006). Diversity and distribution of surface marine and terrestrial faunas and floras shifted, with rapid migration of thermophilic biota to high latitudes, as well as rapid evolutionary turnover (e.g., Crouch et al., 2001; Wing et al., 2005; papers in Wing et al., eds., 2003). Deep-sea benthic foraminifera, in contrast, suffered severe extinction (30%–50% of species), although these organisms survived such environmental crises as the asteroid impact at the end of the Cretaceous without significant extinction (e.g., Thomas, 1989, 1990a, 1990b, 1998; Thomas et al., 2006; Culver, 2003). Severe dissolution occurred in many parts of the oceans (Thomas, 1998), with the calcium carbonate compensation depth (CCD) shifting upward by at least 2 km in the southeastern Atlantic (D. Thomas et al., 1999; Zachos et al., 2005), although less in the Pacific Ocean (Colosimo et al., 2005).

Carbon isotope data on planktic and benthic foraminiferal tests and bulk marine carbonates (first documented by Kennett and Stott, 1991; Thomas and Shackleton, 1996), and on soil organic matter, soil carbonates, and herbivore teeth (Koch et al., 1992, 2003), show that there was a large perturbation to the global carbon cycle, affecting the whole ocean-atmosphere system, as seen by a negative excursion (carbon isotope excursion, CIE) of at least 2.5‰ in oceanic records (e.g., Zachos et al., 2001), and 5–6‰ in terrestrial records (e.g., Magioncalda et al., 2004; Koch et al., 2003; Bowen et al., 2004). The isotope anomalies indicate a rapid onset of these anomalies (<<20 k.y.; Roehl et al., 2000), followed by return to more normal values on time scales of 10<sup>5</sup> years (Westerhold et al., 2007; Sluijs et al., 2007).

Researchers agree that the episode of rapid global warming was caused by the massive input of isotopically light carbon into the ocean-atmosphere system. Although there has been intensive research and vigorous discussion, there is no agreement on the source of the added carbon (e.g., Sluijs et al., 2007). The usual mechanisms called upon for carbon isotope excursions do not work at the PETM time scale: the isotopic composition of volcanic emissions is not light enough and their rate of emission too slow, the weathering of organic carbon-rich rocks is too slow, and the CIE is too large to have been caused by destruction of land biomass (e.g., Thomas and Shackleton 1996). Since 1995 (Dickens et al., Matsumoto) the most widely accepted hypothesis for the cause of the isotope anomalies has been the release of ~2000–2500 Gt of isotopically very light (~-60%) carbon from methane clathrates in oceanic reservoirs, with subsequent severe greenhouse-gas induced warming. Oxidation of the methane in the oceans could have led to low oxygen conditions in the oceans, and oxidation in ocean or atmosphere would have led to widespread dissolution of carbonates, thus shallowing of the CCD.

The trigger for clathrate dissociation is not known; possible explanations include rapid warming of the intermediate ocean waters as a result of changing oceanic circulation patterns (e.g., Thomas, 1989, 1998; Kennett and Stott, 1991; Kaiho et al., 1996; Thomas et al., 2000; Dickens, 2001; Bice and Marotzke, 2002; Tripati and Elderfield, 2005; Nunes and Norris, 2006), continental slope failure as the result of increased current strength in the North Atlantic Ocean (Katz et al., 1999, 2001), sea-level lowering (Speijer and Wagner, 2002; Schmitz et al., 2004), the impact of a comet (Kent et al., 2003; Cramer and Kent, 2005) or other extraterrestrial body (Dolenec et al., 2000), explosive Caribbean volcanism (Bralower et al., 1997), North Atlantic basaltic volcanism (Eldholm and Thomas, 1993; Schmitz et al., 2004), or some combination of various of these possibilities.

Arguments against the gas hydrate dissociation hypothesis as the only explanation for the CIE include low estimates (500– 3000 Gt C) for the size of the global oceanic gas hydrate reservoir in the recent oceans and thus even lower ones in the warm Paleocene oceans (e.g., Milkov, 2004; Cramer and Kent, 2005; Archer, 2007), and the magnitude and timing of the warming event (Cramer and Kent, 2005; Bowen et al., 2004). Moreover, the rise of the CCD by >2 km is much greater than estimated by assuming that 2000-2500 Gt carbon in methane was the sole source of carbon (Dickens et al., 1997). Finally, the full extent of the CIE and thus the exact amount of isotopically light carbon and its isotopic signature are still somewhat uncertain (discussion in Zachos et al., 2005). The many alternative hypotheses for the source of the isotopically light carbon include the body of a comet (Kent et al., 2003; Cramer and Kent, 2005), thermal liberation of methane from organic matter by igneous intrusions in the North Atlantic (Svensen et al., 2004) or from sediments in the Alaskan accretionary prism (Hudson and Magoon, 2002), burning of extensive peat deposits (Kurtz et al., 2003), oxidation of organic matter following desiccation of inland seas (Higgins and Schrag, 2004), and mantle-plume-induced lithospheric gas explosions (Phipps Morgan et al., 2004), possibly associated with the late Paleocene-early Eocene Canadian kimberlite province (Creaser et al., 2004).

Several years ago it was suggested that the PETM might not have been a singular event, but only the most severe out of a series of global warming events coupled with carbon isotope anomalies and carbonate dissolution (called hyperthermals; Thomas and Zachos, 2000; Thomas et al. 2000). Hyperthermals have now been documented in upper Paleocene–lower Eocene sediment sequences in the southeastern Atlantic Ocean (ODP Leg 208, Shipboard Scientific Party, 2004) and the Pacific Ocean (ODP Leg 198, Shipboard Scientific Party, 2002), and in land sections in Italy (Galeotti et al., 2005; Agnini et al., 2005) and the United States (Lourens et al., 2005).

Lourens et al. (2005) argued that the PETM occurred at a time of orbital modulation similar to that of an event ~2 m.y. later (Elmo) as well as at an event 1.2 m.y. after the Elmo event, called the X-event (Roehl et al., 2005). If the PETM was one of a series of events of varying magnitude, occurring at orbital periodicities

(Lourens et al., 2005), its cause probably was not singular (e.g., a comet impact or a volcanic eruption), but intrinsic to Earth's climate system. There is as yet no agreement on the linkage of the PETM to a specific orbital configuration (Cramer et al., 2003; Westerhold et al., 2007).

It is outside the range of this paper to discuss climatic and biotic events during the PETM in detail (see e.g., papers in Aubry et al., 1998; Wing et al., 2003). Regardless of the exact cause(s) of the addition of isotopically light carbon to the environment, the question remains, What caused the extinction of deep-sea benthic foraminifera (see Thomas, 1998, for a review)? Shelf foraminifera were also affected by the end-Paleocene events (e.g., Speijer et al., 1997; Speijer and Schmitz, 1998; Alegret et al., 2005; Ernst et al., 2006), although neither shelf nor deep-ocean foraminifera were affected by the asteroid impact at the end of the Cretaceous (Culver, 2003). In contrast, calcareous planktic organisms did not suffer severe extinction at the end of the Paleocene, although planktic foraminifera (e.g., Kelly et al., 1996, 1998; Kelly, 2002) and calcareous nannoplankton show rapid evolutionary turnover and evolution of short-lived taxa (e.g., Bralower, 2002; Tremolada and Bralower, 2004). Major extinctions of planktic and benthic organisms in the oceans thus appear to have been decoupled (e.g., Thomas 1990b; Kaiho 1994a), in agreement with the above arguments that bentho-pelagic coupling was less close during the Late Cretaceous-Paleogene than it is today.

What could have caused a global extinction in the deep sea? Possible causes include (1) low oxygenation, as mentioned by many authors (see review in Thomas, 1998), either as a result of increased deep-sea temperatures or as a result of oxidation of methane in the water column; (2) increased corrosivity of the waters for CaCO<sub>2</sub> as a result of methane oxidation (Thomas, 1998; D. Thomas et al., 1999; Zachos et al., 2005) or invasion by CO<sub>2</sub> from the atmosphere (Feely et al., 2004; Sabine et al., 2004; Orr et al., 2005); (3) increased or decreased productivity or expansion of the trophic resource continuum (e.g., Hallock, 1987; Hallock et al., 1991; Boersma et al., 1998; Thomas, 1998; Bak, 2005); or (4) a combination of several of these. In considering possible causes, it should be kept in mind that the extinction was global, affecting 30%-50% of species globally, and post-extinction faunas worldwide are low-diversity, dominated by small, thinwalled calcareous species or agglutinants (Thomas, 1998). Unfortunately, such assemblages might result from such differing environmental factors as high temperature, undersaturation with calcite, low dissolved oxygen levels, and either high or low food levels (Boltovskoy et al., 1991). In addition, such small individuals could be opportunistic taxa indicating a disturbed environment, as expected after a major extinction (e.g., Schröder et al., 1987).

Low oxygen conditions have been well documented in marginal ocean basins such as the Tethys and northeastern peri-Tethys, as shown by the occurrence of the extinction at the base of laminated, dark-brown to black sediments with high concentrations of organic matter (Gavrilov et al., 1997, 2003; Stupin and Muzylöv, 2001; Speijer and Schmitz, 1998; Speijer and Wagner, 2002; Alegret et al., 2005), as well as in New Zealand (Kaiho et al.,

1996). The record for open-ocean settings, however, is not so clear. At some pelagic locations, post-extinction benthic foraminiferal assemblages may be interpreted as indicative of a high food supply or low oxygenation because of the abundant occurrence of buliminid foraminifera (see Thomas, 1998 for a review; Thomas, 2003; Nomura and Takata, 2005). There is, however, no sedimentological or geochemical evidence for hypoxia or anoxia (e.g., high organic carbon content, laminated sediments). Organic carbon in the PETM clay layers may well have been oxidized post-depositionally (van Santvoort et al., 1996). Trace element information, including low levels of Mn in the PETM clay layer at ODP Site 926, suggests that low oxygen conditions might have been more widespread than is now accepted (Thomas and Röhl, 2002) but anoxia or even hypoxia was not a global phenomenon. The sedimentology at Maud Rise Sites 689 and 690 and Pacific Sites 1209 and 1210 clearly indicates persisting oxygenation (Thomas and Shackleton, 1996; Thomas, 1998; Kaiho et al., 2006), and Walvis Ridge sites show bioturbation through the Paleocene-Eocene clay layer (Shipboard Scientific Party, 2004). There thus should have been refugia available for deep-sea benthic foraminifera: many species are cosmopolitan and have early life stages that are easily dispersed by ocean currents (Alve and Goldstein, 2003). Even if locally the oceans were hypoxic or even anoxic, some regions should have remained suitable for benthic foraminifera, which have considerable tolerance for low oxygen levels (down to ~1 mg/L; e.g., Gooday, 2003). Return to more favorable conditions should have been followed by rapid re-establishment of foraminiferal populations (e.g., Hess and Kuhnt, 1996; Hess et al., 2001).

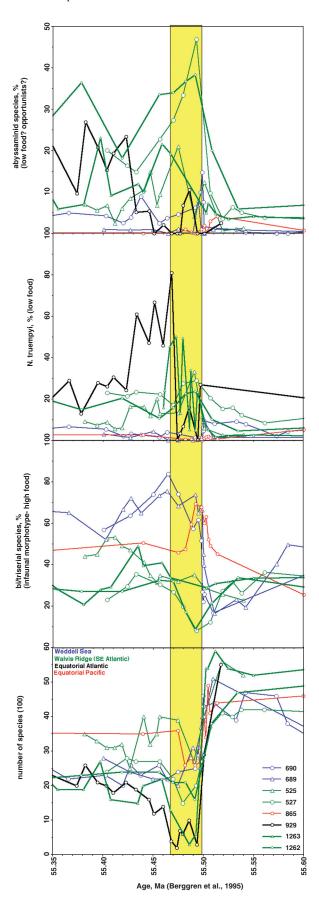
Similarly, refugia should have existed for carbonate corrosivity, because at Maud Rise Sites 689 and 690 the carbonate percentage decreased, but not below ~65% (D. Thomas et al., 1999), and there is no clear clay layer (e.g., D. Thomas et al., 1999; Cramer et al., 2003). Dissolution along depth transects in the Pacific Ocean was not as severe as at Walvis Ridge (Colosimo et al., 2005; Nomura and Takata, 2005; Kaiho et al., 2006). Extinction levels at these sites are similar to those at sites where dissolution is intense (Zachos et al., 2005). If carbonate corrosivity and the rise of the CCD had been the main cause of the benthic foraminiferal extinction, organic-agglutinated foraminifera below the CCD would not have been affected, but these also suffered extinction (e.g., Kaminski et al., 1996; Bak, 2005; Galeotti et al., 2005; Kaminski and Gradstein, 2005).

It seems improbable that decreasing productivity in the surface waters could have caused a major benthic extinction, given that such extinction did not occur at the end of the Cretaceous. Decreased productivity remains a possible cause (e.g., Kaminski and Gradstein, 2005), however, because productivity decrease at the end of the Cretaceous might have been short-lived, as argued above, but could have been more long-term during the PETM, with a duration of ~100 k.y. (e.g., Zachos et al., 2005). The effect of the PETM on oceanic productivity, however, was not consistent globally. Evidence from sections close to continental margins and in epicontinental basins indicates high productivity, leading to hypoxia or anoxia (Gavrilov et al., 2003; Speijer et al.,

1997; Speijer and Schmitz, 1998; Speijer and Wagner, 2002). Overall, however, it appears that productivity decreased in much of the open ocean (e.g., Kaminski and Gradstein, 2005), although proxy data on productivity are sometimes in conflict. For example, Bralower (2002) argued for oligotrophic conditions during the PETM at one location (Site 690 in the Weddell Sea), whereas Thomas and Shackleton (1996), Bains et al. (1999), Stoll and Bains (2003) argued for eutrophic conditions at that same location (but see also Thomas, 2003). At tropical Pacific Sites 865 and 1209 planktic foraminifera and calcareous nannofossils suggest oligotrophy, benthic foraminiferal accumulation rates, and faunal composition eutrophy (Kelly et al., 1996; Kelly et al., 2005; Thomas et al., 2000; Kaiho et al., 2006). At other locations (e.g., Walvis Ridge Sites 525, 527, 1262, 1263; Ceara Rise Site 929), benthic foraminiferal evidence indicates a decrease in productivity (Thomas, 1998), but this apparent decrease might have resulted from rising temperatures thus higher metabolic rates at a stable food supply (Thomas and Shackleton, 1996; Boersma et al., 1998; Thomas and Röhl, 2002). These different observations may suggest that the trophic resource continuum expanded, i.e., gyral regions became more oligotrophic, continental margins more eutrophic (e.g., Boersma et al., 1998). The overall evidence indicates neither global increase nor decrease in productivity (Fig. 3), but the benthic extinction was global, suggesting that productivity changes by themselves probably were not the main cause of the benthic foraminiferal extinction.

A global feature of the PETM is warming, for which there were no refugia as far as we know: at all investigated sites, at all latitudes, in all oceans, there is evidence for rapid warming of benthic environments. This suggests that warming may have been the main cause of the global benthic foraminiferal extinction. Understanding whether this was indeed the case is important for predicting behavior of benthic global biota during possible future anthropogenic global warming, especially because there is evidence that the oceans are warming (e.g., Levitus et al., 2000). It is questionable whether benthic foraminiferal assemblages that today live in deep waters at fairly high temperatures, e.g., those of

Figure 3. Faunal patterns during the benthic foraminiferal extinction (modified after Thomas, 1998). Numbers in the legend identify DSDP and ODP sites. Blue—Sites 689 and 690, Weddell Sea. Red—ODP Site 865, equatorial Pacific Black—ODP Site 926, western equatorial Atlantic Ocean. Green-Walvis Ridge, southeastern Atlantic Ocean including DSDP Sites 525 and 527 and ODP Sites 1262 and 1263. The net loss of diversity is similar at different sites outside the interval of dissolution, but the patterns of dominance differ by site. Species indicative of low-oxygen and/or low oxygenation (bi/triserial species) increased in relative abundance at Sites 865, 689, and 690 but not at the Walvis Ridge sites; these species were absent from Site 929. Nuttallides truempyi, a possible low-food indicator (Thomas, 1998) increased in abundance at Site 929 (after the interval of dissolution) and at Walvis Ridge sites. Abyssaminid taxa, which are small, thin-walled species that might indicate oligotrophy or might be opportunistic species, increased in abundance at the Walvis Ridge sites, especially the deepest sites, and at Site 929, and decreased at Site 865.



the Red Sea, could assist in interpretation of Paleocene-Eocene events. These assemblages live at high but constant temperatures (Thiel et al., 1987; Edelman-Furstenberg et al., 2001), and in a special setting (small ocean basin surrounded by desert).

Unfortunately, the mechanism by which global warming would have caused the benthic extinction is not clear: the effects of present global warming on oceanic ecosystems and biogeochemistry are predicted to be significant, but they are not understood (e.g., Petchey et al., 1999; Laws et al., 2000; Archer et al., 2004; Sarmiento et al., 2004). Because temperature is such an important regulator of metabolic rates and affects food supplies of all components in the marine benthic ecosystem, a major and rapid temperature change would be expected to affect energy cycling within ecosystems, possibly affecting productivity by calcareous nannoplankton (Feely et al., 2004), predation by such foraminifer-specializing predators as gastropods and scaphopods (Hickman and Lipps, 1983; Culver and Lipps, 2003), and even the rate of evolutionary processes (Gillooly et al., 2004). Many deep-sea benthic foraminifera feed on organic matter and Bacteria and Archaea within the sediments, and temperature changes affect not only metabolic rates of prokaryotes, but also which species are most active, and which labile compounds are generated (Weston and Joye, 2005). Changing temperatures thus may have changed the compounds and the amount of labile organic matter available for foraminiferal feeding.

How might we determine whether warming indeed caused the extinction? Highly detailed stable isotope and trace element records on benthic foraminifera, preferably along a depth transect, are not yet available because of the problems with analysis of biota across a major extinction, and the small size of post-extinction individuals. Such analyses, however, might establish whether warming occurred just before or at the beginning of the extinction. Investigation of the apertural configuration of benthic foraminiferal species groups could reveal changes in feeding strategy. Carbon isotope analyses of different benthic foraminiferal species may help elucidate the environmental preferences of now-extinct taxa (shallowdeep infaunal, epifaunal). Unfortunately, such high-resolution studies are not possible across the PETM at many locations, because of the severe carbonate dissolution and thus incompleteness of records (Zachos et al., 2005). High-resolution investigations of faunal and isotope patterns across PETM-like events in the early Eocene (Shipboard Scientific Party, 2004; Lourens et al., 2005; Roehl et al., 2005) may provide more detailed information on the possible linkage between global warming events and the extinction of deep-sea biota; because dissolution was less severe than during the PETM, high-resolution records may be obtainable.

### **CONCLUSIONS**

In the present-day oceans, deep-sea benthic foraminiferal faunas are strongly influenced by primary producers at the sea surface, which constitute their food supply. During the early part of the Cenozoic, however, including the Cretaceous-Paleogene boundary and the Paleocene-Eocene boundary, extinctions in surface

and deep-ocean biota were decoupled. Benthic foraminifera may not have suffered severe extinction at the Cretaceous-Paleogene boundary because oceanic productivity as well as food transfer to the bottom recovered more quickly than previously thought, and/or because a larger fraction of food was produced by lithoautotrophic prokaryotes in the warm oceans of the Cretaceous and Paleogene. The major benthic extinction at the Paleocene-Eocene boundary is not easy to explain; possible causes include changing oceanic productivity, lowered oxygenation, and carbonate corrosivity, but none of these factors occurred globally, and survival in refugia followed by repopulation would have prevented extinction of cosmopolitan species. Global warming might have been the most important cause of extinction, but mechanisms are not understood. Bentho-pelagic coupling as we see it in today's oceans may have originated by the Eocene-Oligocene transition, during an episode of growth of the Antarctic ice sheet. The gradual benthic foraminiferal turnovers during the Eocene-Oligocene, middle Miocene, and middle Pleistocene all occurred during episodes of cooling, and all included the loss of similar species that might have indicated a high or continuous food supply. Primary productivity, however, probably increased during these times, suggesting that transfer of food to the ocean floor was different during the warm Paleogene. Benthic faunal turnover during Cenozoic episodes of global cooling may reflect the increased seasonality of primary productivity and increased delivery of labile organic matter to the seafloor.

#### ACKNOWLEDGMENTS

Discussion in Karl Turekian's coffee room at Yale helped in the formulation of the speculations presented in this paper. Research was in part funded by National Science Foundation grant EAR 0120727 to J.C. Zachos and E. Thomas. I thank Andy Gooday and Laia Alegret for there constructive reviews, which improved the manuscript.

### REFERENCES CITED

Adams, J.B., Mann, M.E., and D'Hondt, S., 2004, The Cretaceous-Tertiary extinction: Modeling carbon flux and ecological response: Paleoceanography, v. 19, p. PA1002, doi: 10.1029/2002PA000849.

Agnini, C., Fornaciari, E., Giusberti, L., Backman, J., Capraro, L., and Grandesso, P., Luciani, V., Muttoni, G., Rio, D., and Tateo, F., 2005, The early Paleogene of the Valbelluna (Venetian Southern Alps), *in* Field Trip Guidebook Leg 208 Post-Cruise Meeting: Padua, Italy: University of Padua, 33 p.

Alegret, L., and Thomas, E., 2001, Upper Cretaceous and lower Paleogene benthic foraminifera from northeastern Mexico: Micropaleontology, v. 47, p. 269–316, doi: 10.2113/47.4.269.

Alegret, L., and Thomas, E., 2004, Benthic foraminifera and environmental turnover across the Cretaceous/Paleogene boundary at Blake Nose, Western Atlantic (ODP Hole 1049C): Palaeogeography, Palaeoclimatology, Palaeoecology, v. 208, p. 59–83, doi: 10.1016/j.palaeo.2004.02.028.

Alegret, L., and Thomas, E., 2005, Paleoenvironments across the Cretaceous/ Tertiary boundary in the central North Pacific (DSDP Site 465), the Gulf of Mexico and the Tethys: The benthic foraminiferal record: Palaeogeography, Palaeoclimatology, Palaeoecology, v. 224, p. 53–82, doi: 10.1016/ j.palaeo.2005.03.031.

Alegret, L., Molina, E., and Thomas, E., 2001, Benthic foraminifera at the Cretaceous/Tertiary boundary around the Gulf of Mexico: Geology, v. 29, p. 891–894, doi: 10.1130/0091-7613(2001)029<0891:BFATCT>2.0.CO;2.

- Alegret, L., Molina, E., and Thomas, E., 2003, Benthic foraminiferal turnover across the Cretaceous/Paleogene boundary at Agost (southeastern Spain): Paleoenvironmental inferences: Marine Micropaleontology, v. 48, p. 251–279.
- Alegret, L., Kaminski, M.A., and Molina, E., 2004, Paleoenvironmental recovery after the Cretaceous/Tertiary boundary crisis: Evidence from the marine Bidart section (SW France): Palaios, v. 19, p. 574–586.
- Alegret, L., Ortiz, S., Arenillas, I., and Molina, E., 2005, Palaeoenvironmental turnover across the Palaeocene/Eocene boundary at the Stratotype section in Dababiya (Egypt) based on benthic foraminifera: Terra Nova, v. 17, p. 526–536, doi: 10.1111/j.1365-3121.2005.00645.x.
- Altenbach, A.V., 1992, Short-term processes and patterns in the foraminiferal response to organic flux rates: Marine Micropaleontology, v. 19, p. 119–129, doi: 10.1016/0377-8398(92)90024-E.
- Altenbach, A.V., and Sarnthein, M., 1989, Productivity record in benthic foraminifers, in Berger, W.H., Smetacek, V.S., and Wefer G, eds., Productivity of the oceans: Present and past: New York, Springer, p. 255–269.
- Altenbach, A.V., Pflaumann, U., Schiebel, R., Thies, A., Timm, M., and Trauth, M., 1999, Scaling percentages of benthic foraminifera with flux-rates of organic carbon: Journal of Foraminiferal Research, v. 29, p. 173–185.
- Alvarez, L.W., Alvarez, W., Asaro, F., and Michel, H.V., 1980, Extraterrestrial cause for the Cretaceous-Tertiary extinction: Science, v. 208, p. 1095– 1108, doi: 10.1126/science.208.4448.1095.
- Alve, E., 1999, Colonization of new habitats by benthic foraminifera: A review: Earth Science Reviews, v. 46, p. 167–185, doi: 10.1016/S0012-8252(99)00016-1.
- Alve, E., and Goldstein, S.T., 2003, Propagule transport as a key method of dispersal in benthic foraminifera (Protista): Limnology and Oceanography, v. 48, p. 2163–2170.
- Archer, D., 2007, Methane hydrates and anthropogenic climate change: Geophysical Review Letters (in press).
- Archer, D., Martin, P., Buffett, B., Borvkin, V., Rahmstorf, S., and Ganopolky, A., 2004, The importance of ocean temperature to global biogeochemistry: Earth and Planetary Science Letters, v. 222, p. 333–348, doi: 10.1016/ j.epsl.2004.03.011.
- Arens, N.C., and Jahren, A.H., 2000, Carbon isotope excursion in the atmospheric CO<sub>2</sub> at the Cretaceous-Tertiary boundary: Evidence from terrestrial sediments: Palaios, v. 15, p. 314–322.
- Arinobu, T., Ishiwatari, R., Kaiho, K., and Lamolda, M.A., 1999, Spike of pyrosynthetic polycyclic aromatic hydrocarbons associated with an abrupt decrease in δ<sup>13</sup>C of a terrestrial biomarker at the Cretaceous-Tertiary boundary at Caravaca: Geology, v. 27, p. 723–726, doi: 10.1130/0091-7613(1999)027<0723:SOPPAH>2.3.CO;2.
- Armstrong, R.A., Lee, C., Hedges, J.L., Honjo, S., and Wakeham, S.G., 2001, A new, mechanistic model for organic carbon fluxes in the ocean, based on the quantitative association of POC with ballast minerals: Deep-Sea Research Part II, Topical Studies in Oceanography, v. 49, p. 219–236, doi: 10.1016/S0967-0645(01)00101-1.
- Arthur, M.A., Scholle, P.A., and Hasson, P., 1979, Stable isotopes of oxygen and carbon from Sites 398 and 116 of the Deep Sea Drilling Project: Initial Reports of the Deep Sea Drilling Project, v. 47, p. 477–492.
- Aubry, M.-P., Lucas, S.G., and Berggren, W.A., eds., 1998, Late Paleoceneearly Eocene Biotic and Climatic events in the marine and terrestrial records: New York, Columbia University Press, 624 p.
- Bach, W., Edwards, K.J., Hayes, J.M., Huber, J.A., Sievert, S.M., and Sogin, M.L., 2006, Energy in the dark: Fuel for life in the deep ocean and beyond: Eos (Transactions, American Geophysical Union), v. 87, p. 73, 78.
- Bains, S.R., Corfield, R., and Norris, R.D., 1999, Mechanisms of climate warming at the end of the Paleocene: Science, v. 285, p. 724–727, doi: 10.1126/science.285.5428.724.
- Bak, K., 2005. Deep-water agglutinated foraminiferal changes across the Cretaceous/Tertiary and Paleocene/Eocene transitions in the deep flysch environment: Eastern Outer Carpathians (Bieszczady Mts., Poland), in Bubik, M., and Kaminski, M.A., eds., Proceedings of the Sixth International Workshop on Agglutinated Foraminifera: Grzybowski Foundation Special Publication, v. 8, p. 1–56.
- Bambach, R.K., 1993, Seafood through time: Changes in biomass, energetics and productivity in the marine ecosystem: Paleobiology, v. 19, p. 372–397.
- Barbieri, R., and Panieri, G., 2004, How are benthic foraminiferal faunas influenced by cold seeps? Evidence from the Miocene of Italy: Palaeogeography, Palaeoclimatology, Palaeoecology, v. 204, p. 257–275, doi: 10.1016/S0031-0182(03)00730-2.

- Beaulieu, S.R., 2002, Accumulation and fate of phytodetritus on the sea floor: Oceanography and Marine Biology: An Annual Review, v. 40, p. 171–428.
- Beckmann, J.-P., 1960, Distribution of benthic foraminifera at the Cretaceous-Tertiary boundary of Trinidad (West Indies), *in* Report of the 21st session, Norden, v. 5: Copenhagen, International Geological Congress, p. 57–69.
- Beerling, D.J., Lomax, B.H., Upchurch, G.R., Nichols, D.J., Pillmore, C.J., Handley, L.L., and Scrimgeous, C.M., 2001, Evidence for the recovery of terrestrial ecosystems ahead of marine primary production following a biotic crisis at the Cretaceous-Tertiary boundary: Geological Society [London] Journal, v. 158, p. 737–740.
- Beerling, D.J., Lomax, B.H., Royer, D.L., Upchurch, G.R., and Kump, L.R., 2002, An atmospheric pCO<sub>2</sub> reconstruction across the Cretaceous-Tertiary boundary from leaf megafossils: Proceedings of the National Academy of Sciences USA, v. 99, p. 7836–7840, doi: 10.1073/pnas.122573099.
- Berger, W.H., and Wefer, G., 1990, Export production: Seasonality and intermittency, and palaeoceanographic implications: Palaeogeography, Palaeoclimatology, Palaeogeography, v. 89, p. 245–254, doi: 10.1016/0031-0182 (90)90065-F.
- Berger, W.H., Fischer, K., Lai, C., and Wu, G., 1988, Ocean carbon flux: Global maps of primary production and export production, in Agegian, C.R., ed., Biogeochemical cycling and fluxes between the deep euphotic zone and other oceanic realms: National Underseas Research Program, Research Report, v. 1, p. 131–176.
- Berggren, W.A., 1972, Cenozoic biostratigraphy and paleobiogeography of the North Atlantic, *in* Laughton, A.S., Berggren, W.A., et al., eds., Initial Reports of the Deep Sea Drilling Project, v. 12, p. 965–975.
- Berggren, W.A., and Miller, K.G., 1989, Cenozoic bathyal and abyssal benthic foraminiferal zonations: Micropaleontology, v. 35, p. 308–320, doi: 10.2307/1485674.
- Berggren, W.A., Kent, D.V., Swisher, C.C., and Aubry, M.-P., 1995, A revised Cenozoic geochronology and chronostratigraphy: Society of Economic Paleontologists and Mineralogists Special Publication 54, p. 129–212.
- Bernhard, J.M., 1986, Characteristic assemblages and morphologies of benthic foraminifera from anoxic, organic-rich deposits: Jurassic through Holocene: Journal of Foraminiferal Research, v. 16, p. 207–215.
- Bernhard, J.M., and Sen Gupta, B.K., 1999, Foraminifera of oxygen depleted environments, in Sen Gupta, B.K., ed., Modern Foraminifera: Dordrecht, Kluwer Academic Publishers, p. 201–216.
- Bernhard, J.M., Sen Gupta, B.K., and Borne, P.F., 1997, Benthic foraminiferal proxy to estimate dysoxic bottom water oxygen concentrations, Santa Barbara Basin, US Pacific continental margin: Journal of Foraminiferal Research, v. 27, p. 301–310.
- Bernhard, J.M., Buck, K.R., Farmer, M.A., and Bowser, S.S., 2000, The Santa Barbara Basin is a symbiosis oasis: Nature, v. 403, p. 77–80, doi: 10.1038/47476.
- Bernhard, J.M., Buck, K.R., and Barry, J.P., 2001, Monterey Bay cold-seep biota: Assemblages, abundance and ultrastructure of living foraminifera: Deep-Sea Research Part I, Oceanographic Research Papers, v. 48, p. 2233–2249, doi: 10.1016/S0967-0637(01)00017-6.
- Bice, K., and Marotzke, J., 2002, Could changing ocean circulation have destabilized methane hydrate at the Paleocene/Eocene boundary?: Paleoceanography, doi: 10.1029/2001PA000678.
- Boersma, A., Premoli-Silva, I., and Hallock, P., 1998, Trophic models for the well-mixed warm oceans across the Paleocene/Eocene epoch boundary, in Aubry, M.-P, Lucas, S.G., and Berggren, W.A., eds., Late Paleocene-early Eocene biotic and climatic events in the marine and terrestrial records: New York, Columbia University Press, p. 204–213.
- Boltovskoy, E., 1980, On the benthonic bathyal zone foraminifera as stratigraphic guide fossils: Journal of Foraminiferal Research, v. 10, p. 163–172.
- Boltovskoy, E., 1984, On the size change of benthic foraminifera of the bathyal zone during the Oligocene–Quaternary interval: Revista Española de Micropaleontología, v. 16, p. 319–330.
- Boltovskoy, E., 1987, Tertiary benthic foraminifera in bathyal deposits of the Quaternary world ocean: Journal of Foraminiferal Research, v. 17, p. 279–285.
- Boltovskoy, E., Scott, D.B., and Medioli, F.S., 1991, Morphological variations of benthic foraminiferal tests in response to changes in ecological parameters; a review: Journal of Paleontology, v. 65, p. 175–185.
- Bornmalm, L., Corliss, B.H., and Tedesco, K., 1997, Laboratory observations of rates and patterns of movement of continental margin benthic foraminifera: Marine Micropaleontology, v. 29, p. 175–184, doi: 10.1016/S0377-8398(96)00013-8.

- Bowen, G.J., Beerling, D.J., Koch, P., Zachos, J.C., and Quattelbaum, T., 2004, A humid climate state during the Palaeocene-Eocene thermal maximum: Nature, v. 432, p. 495–499, doi: 10.1038/nature03115.
- Bowen, G.J., Bralower, T.J., Dickens, G.R., Delaney, M., Kelly, D.C., Koch, P.L., Kump, L.R., Meng, J., Sloan, L.C., Thomas, E., Wing, S.L., and Zachos, J.C., 2006, Disciplinary and cross-disciplinary study of the Paleocene-Eocene Thermal Maximum gives new insight into greenhouse gas-induced environmental and biotic change: Eos (Transactions, American Geophysical Union), v. 87, p. 165, 169.
- Brady, H.B., 1884, Report on the foraminifera dredged by H.M.S. CHALLENGER during the years 1873–1876, *in* Murray, J., ed., Report on the scientific results of the voyage of H.M.S. Challenger during the years 1873–1876: Zoology, v. 9, 814 p.
- Braga, G., De Biase, R., Gruenig, A., and Proto-Decima, F., 1975, Foraminiferi bentonici del Paleocene ed Eocene della Sezione de Possagno, in Bolli, H.M., ed., Monografia Micropaleontologica sul Paleocene e l'Eocene di Possagno, Provincia di Treviso, Italia: Schweizerische Palaeontologische Abhandlungen, Mémoires Suisses Paleontologiques, v. 97, p. 85–111.
- Bralower, T.J., 2002, Evidence of surface water oligotrophy during the Paleocene-Eocene thermal maximum: Nannofossil assemblage data from Ocean Drilling Program Site 690, Maud Rise, Weddell Sea: Paleoceanography, v. 17, 023, doi: 10.1029/2001PA000662.
- Bralower, T.J., Thomas, D.J., Zachos, J.C., Hirschmann, M., Röhl, U., Sigurdsson, H., Thomas, E., and Whitney, D., 1997, High-resolution records of the Late Paleocene Thermal Maximum and Caribbean volcanism: Is there a causal link?: Geology, v. 25, p. 963–965, doi: 10.1130/0091-7613(1997)025<0963:HRROTL>2.3.CO;2.
- Brasier, M.D., 1995a, Fossil indicators of nutrient levels. 1. Eutrophication and climate change, *in* Bosence, G.W.J., and Allison, P.A., eds., Marine palaeoenvironmental analysis from fossils: Geological Society [London] Special Publication 83, p. 113–132.
- Brasier, M.D., 1995b, Fossil indicators of nutrient levels. 2. Evolution and extinction in relation to oligotrophy, *in* Bosence, G.W.J., and Allison, P.A., eds., Marine palaeoenvironmental analysis from fossils: Geological Society [London] Special Publication 83, p. 133–150.
- Bremer, M.L., and Lohmann, G.P., 1982, Evidence for primary control of the distribution of certain Atlantic Ocean benthonic foraminifera by degree of carbonate saturation: Deep-Sea Research, v. 29, p. 987–998, doi: 10.1016/0198-0149(82)90022-X.
- Buzas, M.A., Culver, S.J., and Jorissen, F.J., 1993, A statistical evaluation of the microhabitats of living (stained) infaunal benthic foraminifera: Marine Micropaleontology, v. 29, p. 73–76.
- Cedhagen, T., Goldstein, S., and Gooday, A.J., 2002, A theme issue on the biology and biodiversity of "allogromiid" foraminifera: Journal of Foraminiferal Research, v. 32, p. 331–333, doi: 10.2113/0320331.
- Coccioni, R., and Galeotti, S., 1994, K-T boundary extinction: Geologically instantaneous or gradual event? Evidence from deep-sea benthic foraminifera: Geology, v. 22, p. 779–782, doi: 10.1130/0091-7613(1994)022<0779:KTBEGI>2.3.CO;2.
- Coccioni, R., and Galeotti, S., 1998, What happened to small benthic foraminifera at the Cretaceous/Tertiary boundary?: Bulletin de la Société Géologique de France, v. 169, p. 271–279.
- Coccioni, R., Fabbrucci, L., and Galeotti, S., 1993, Terminal Cretaceous deep-water benthic foraminiferal decimation, survivorship and recovery at Caravaca (SE Spain): Palaeopelagos, v. 3, p. 3–24.
- Colosimo, A.B., Bralower, T.J., and Zachos, J.C., 2005, Evidence for lysocline shoaling at the Paleocene/Eocene Thermal Maximum on Shatsky rise, northwest Pacific, in Bralower, T.J., Premoli-Silva, I., and Malone, M.J., eds., Proceedings of the Ocean Drilling Program, Scientific results, v. 198, http:// www-odp.tamu.edu/publications/198\_SR/VOLUME/CHAPTERS/ 112.PDF.
- Corliss, B.H., 1981, Deep-sea benthonic foraminiferal faunal turnover near the Eocene/Oligocene boundary: Marine Micropaleontology, v. 6, p. 367–384, doi: 10.1016/0377-8398(81)90007-4.
- Corliss, B.H., 1985, Microhabitats of benthic foraminifera within deep-sea sediments: Nature, v. 314, p. 435–438, doi: 10.1038/314435a0.
- Corliss, B.H., and Chen, C., 1988, Morphotype patterns of Norwegian Sea deep-sea benthic foraminifera and ecological implications: Geology, v. 16, p. 716–719, doi: 10.1130/0091-7613(1988)016<0716:MPONSD> 2.3.CO;2.

- Coxall, H.K., D'Hondt, S., and Zachos, J.C., 2006, Pelagic evolution and environmental recovery after the Cretaceous-Paleogene mass extinction: Geology, v. 34, p. 297–300, doi: 10.1130/G21702.1.
- Cramer, B.S., and Kent, D.V., 2005, Bolide summer: The Paleocene/Eocene thermal maximum as a response to an extraterrestrial trigger: Palaeogeography, Palaeoclimatology, Palaeoecology, v. 224, p. 144–166, doi: 10.1016/j.palaeo.2005.03.040.
- Cramer, B.S., Wright, J.D., Kent, D.V., and Aubry, M.-P., 2003, Orbital climate forcing of  $\delta^{13}C$  excursions in the late Paleocene–early Eocene (chrons C24n-C25n): Paleoceanography, v. 18, doi: 10.1029/2003PA000909, doi: 10.1029/2003PA000909.
- Creaser, R.A., Gruetter, H., Carlson, J., and Crawford, B., 2004, Macrocrystal phlogopite Rb-Sr dates for the Ekati property kimberlites, Slave Province, Canada: Evidence for multiple intrusive episodes in the Paleocene and Eocene: Lithos, v. 76, p. 399–414, doi: 10.1016/j.lithos.2004.03.039.
- Crouch, E.M., Heilmann-Clausen, C., Brinkhuis, H., Morgans, H.E.G., Rogers, K.M., Egger, H., and Schmitz, B., 2001, Global dinoflagellate event associated with the late Paleocene thermal maximum: Geology, v. 29, p. 315–318, doi: 10.1130/0091-7613(2001)029<0315:GDEAWT>2.0.CO;2.
- Culver, S.J., 1993, Foraminifera, in Lipps, J., ed., Fossil prokaryotes and protists: Cambridge, Massachusetts, Blackwell Scientific, p. 203–247.
- Culver, S.J., 2003, Benthic foraminifera across the Cretaceous-Tertiary (K-T) boundary: A review: Marine Micropaleontology, v. 47, p. 177–226, doi: 10.1016/S0377-8398(02)00117-2.
- Culver, S.J., and Buzas, M.A., 2000, Global latitudinal species diversity gradient in deep-sea benthic foraminifera: Deep-Sea Research Part I, Oceanographic Research Papers, v. 47, p. 259–262, doi: 10.1016/S0967-0637(99)00055-2.
- Culver, S.J., and Lipps, J., 2003, Predation on and by Foraminifera, in Kelley, P.H., Kowalewski, M., and Hansen, T.A., eds., Predator-prey interactions in the fossil record: New York, Kluwer Academic Publishers /Plenum Press, p. 7–32.
- Cushman, J.A., 1940, Foraminifera: Their classification and economic use (third edition): Cambridge, Massachusetts, Harvard University Press, 275 p.
- Cushman, J.A., 1946, Upper Cretaceous foraminifera of the Gulf Coastal region of the United States and adjacent areas: U.S. Geological Survey Professional Paper 206, 241 p.
- Day, S., and Maslin, M., 2005, Linking large impacts, gas hydrates and carbon isotope excursions through widespread sediment liquefaction and continental slope failure: The example of the K-T boundary event, *in* Kenkmann, T., Hörz, F., and Deutsch, A., eds., Large meteorite impacts III: Geological Society of America Special Paper 384, p. 239–258.
- de Angelis, M.A., Lilley, M.D., Olson, E.J., and Baross, J.A., 1993, Methane oxidation in deep-sea hydrothermal plumes of the Endeavour Segment of the Juan de Fuca Ridge: Deep-Sea Research Part I, Oceanographic Research Papers, v. 40, p. 1169–1186, doi: 10.1016/0967-0637(93)90132-M.
- Del Giorgio, P.A., and Duarte, C.M., 2006, Respiration in the open ocean: Nature, v. 420, p. 379–384.
- Delille, B., Harley, J., Zondervan, I., Jacquet, S., Chou, L., Wollast, R., Bellerby, R.G.J., Frankignolle, M., Birges, A.V., Riebesell, U., and Gattuso, J.-P., 2005, Response of primary production and calcification to changes of pCO<sub>2</sub> during experimental blooms of the coccolithophorid *Emiliania huxleyi*: Global Biogeochemical Cycles, v. 19, p. GB2023, doi: 10.1029/2004/GB002318.
- D'Hondt, S., 2005, Consequences of the Cretaceous/Paleogene mass extinction for marine ecosystems: Annual Reviews in Ecology and Systematics, v. 36, p. 295–317.
- D'Hondt, S., Donaghay, P., Zachos, J.C., Luttenberg, D., and Lindinger, M., 1998, Organic carbon fluxes and ecological recovery from the Cretaceous-Tertiary mass extinction: Science, v. 282, p. 276–279.
- Dickens, G.R., 2001, Modeling the global carbon cycle with a gas hydrate capacitator: Significance for the latest Paleocene thermal maximum: Geophysical Monographs, v. 124, p. 19–38.
- Dickens, G.R., O'Neil, J.R., Rea, D.K., and Owen, R.M., 1995, Dissociation of oceanic methane hydrate as a cause of the carbon isotope excursion at the end of the Paleocene: Paleoceanography, v. 10, p. 965–971, doi: 10.1029/95PA02087.
- Dickens, G.R., Castillo, M.M., and Walker, J.C.G., 1997, A blast of gas in the latest Paleocene: Simulating first-order effects of massive dissociation of oceanic methane hydrate: Geology, v. 25, p. 259–264, doi: 10.1130/0091-7613(1997)025<0259:ABOGIT>2.3.CO;2.

- Di Napoli Alleata, E., Proto-Decima, F., and Pellegrini, G.B., 1970, Studio geologico, stratigrafico e micropaleontologico dei dintorni di Belluno: Memorie della Societá Geologica Italiana, v. 9, p. 1–128.
- Dixon, J.L., and Turley, C.M., 2001, Measuring bacterial production in deepsea sediments using <sup>3</sup>He-Thymidine incorporation: Ecological significance: Microbial Ecology, v. 42, p. 549–561.
- Dolenec, T., Pavsic, J., and Lojen, S., 2000, Ir anomalies and other elemental markers near the Palaeocene-Eocene boundary in a flysch sequence from the Western Tethys (Slovenia): Terra Nova, v. 12, p. 199–204, doi: 10.1046/j.1365-3121.2000.00292.x.
- Edelman-Furstenberg, Y., Scherbacher, M., Hemleben, C., and Almogi-Labin, A., 2001, Deep-sea benthic foraminifera from the central Red Sea: Journal of Foraminiferal Research, v. 31, p. 48–59, doi: 10.2113/0310048.
- Eldholm, E., and Thomas, E., 1993, Environmental impact of volcanic margin formation: Earth and Planetary Science Letters, v. 117, p. 319–329, doi: 10.1016/0012-821X(93)90087-P.
- Emanuel, K., 2001, Contribution of tropical cyclones to meridional heat transport: Journal of Geophysical Research, v. 106, p. 14,771–14,781.
- Emanuel, K., 2002, A simple model of multiple climate regimes: Journal of Geophysical Research: v. 107, p. 4077, doi: 10.1029/2001JD001002.Engel, A., Thoms, U., Riebesell, U., Rochelle-Newall, E., and Zondervan, I., 2004, Polysaccharide aggregation as a potential sink of marine dissolved organic carbon: Nature, v. 428, p. 929–932, doi: 10.1038/nature02453.
- Erez, J., 2003, The source of ions for biomineralization in foraminifera and their implications for paleoceanographic proxies, in Dove, P.M., De Yoreo, J.J., and Weiner, S., eds., Reviews in Mineralogy and Geochemistry, Biomineralization: Washington D.C., Mineralogical Society of America, v. 54, p. 113–149.
- Ernst, S.R., Guasti, E., Dupuis, C., and Speijer, R.P., 2006, Environmental perturbation in the southern Tethys across the Paleocene/Eocene boundary: Marine Micropaleontology, v. 60, p. 89–111.
- Feely, R.A., Sabine, C.L., Lee, K., Berelson, W., Kleypas, J., Fabry, V.J., and Millero, F.J., 2004, Impact of anthropogenic CO<sub>2</sub> on the CaCO<sub>3</sub> system in the oceans: Science, v. 305, p. 362–366, doi: 10.1126/science.1097329.
- Finkel, Z.V., Katz, M.E., Wright, J.D., Schofield, O.M., and Falkowski, P.G., 2005, Climatically driven macroevolutionary patterns in the size of marine diatoms over the Cenozoic: Proceedings of the National Academy of Sciences USA, v. 102, p. 8927–8932, doi: 10.1073/pnas.0409907102.
- Fontanier, C., Jorissen, F.J., Licari, L., Alexandre, A., Anschutz, P., and Carbonel, P., 2002, Live benthic foraminiferal faunas from the Bay of Biscay: Faunal density, composition and microhabitats: Deep-Sea Research Part I, Oceanographic Research Papers, v. 49, p. 751–785, doi: 10.1016/ S0967-0637(01)00078-4.
- Fontanier, C., Jorissen, F.J., Chaillou, G., David, C., Anschutz, P., and Lafon, V., 2003, Seasonal and interannual variability of benthic foraminiferal faunas at 550 m depth in the Bay of Biscay: Deep-Sea Research Part I, Oceanographic Research Papers, v. 50, p. 457–494, doi: 10.1016/S0967-0637(02)00167-X.
- Fontanier, C., Jorissen, F.J., Chaillou, G., Anschutz, P., Gremare, A., and Grivaud, C., 2005, Foraminiferal faunas from a 2800 deep lower canyon station from the Bay of Biscay: Faunal response to focusing of refractory organic matter: Deep-Sea Research Part I, Oceanographic Research Papers, v. 52, p. 1189–1227, doi: 10.1016/j.dsr.2005.01.006.
- François, R., Honjo, S., Kirshfield, R., and Manganini, S., 2002, Factors determining the flux of organic carbon to the bathypelagic zone: Global Biogeochemical Cycles, v. 16, p. 1087, doi: 10.1029/2001GB001722.
- Friedrich, O., and Meijer, K.J.S., 2003, Stable isotopic indication for the cyst formation depth of Campanian/Maastrichtian calcareous dinoflagellates: Micropaleontology, v. 49, p. 375–380.
- Gage, J.D., 1996, Why are there so many species in deep-sea sediments?: Journal of Experimental Marine Biology and Ecology, v. 200, p. 257–286, doi: 10.1016/S0022-0981(96)02638-X.
- Gage, J.D., 1997, High benthic species diversity in deep-sea sediments: The importance of hydrodynamics, in Ormond, R.F.G., Gage, J.D., and Angel, M.V., eds., Marine biodiversity: Patterns and processes: Cambridge, UK, Cambridge University Press, p. 148–177.
- Gage, J.D., and Tyler, P.A., 1991, Deep-sea biology: A natural history of organisms at the deep-sea floor: Cambridge, UK, Cambridge University Press, 495 p.
- Galeotti, S., Kaminski, M.A., Coccioni, R., and Speijer, R., 2005, High resolution deep water agglutinated foraminiferal record across the Paleocene/Eocene transition in the Contessa Road Section (Italy), in Bubik, M., and Kaminski,

- M.A., eds., Proceedings, Sixth International Workshop on Agglutinated Foraminifera: Grzybowski Foundation Special Publication 8, p. 83–103.
- Gardin, S., and Monechi, S., 1998, Palaeoecological change in middle to low latitude calcareous nannoplankton at the Cretaceous/Tertiary boundary: Bulletin de la Societé Géologique de France, v. 169, p. 709–723.
- Gavrilov, Y.O., Kodina, L.A., Lubchenko, I.Y., and Muzylev, N.G., 1997, The late Paleocene anoxic event in epicontinental seas of Peri-Tethys and formation of the sapropelite unit; sedimentology and geochemistry: Lithology and Mineral Resources, v. 32, p. 427–450.
- Gavrilov, Y.O., Shcherbinina, E., and Oberhaensli, H., 2003, Paleocene-Eocene boundary events in the northeastern peri-Tethys, in Wing, S.L., Gingerich, P.D, Schmitz, B., and Thomas, E., eds., Causes and consequences of globally warm climates of the Paleogene: Geological Society of America Special Paper 369, p. 147–168.
- Geslin, E., Heinz, P., Jorissen, F., and Hemleben, C., 2004, Migratory responses of deep-sea benthic foraminifera to variable oxygen conditions: Laboratory investigations: Marine Micropaleontology, v. 53, p. 227–243, doi: 10.1016/j.marmicro.2004.05.010.
- Gillooly, J.F., Brown, J.H., West, G.B., Savage, V.N., and Charnov, E.L., 2001, Effects of size and temperature on metabolic rate: Science, v. 293, p. 2248–2251, doi: 10.1126/science.1061967.
- Gillooly, J.F., Allen, A.P., West, G.B., and Brown, J.H., 2004, The rate of DNA evolution: Effects of body size and temperature on the molecular clock: Proceedings of the National Academy of Sciences USA, v. 102, p. 140– 145, doi: 10.1073/pnas.0407735101.
- Goldstein, S.T., 1999, Foraminifera: A biological overview, in Sen Gupta, B., ed., Modern Foraminifera: Dordrecht, Kluwer Academic Publishers, p. 37–55.
- Goldstein, S.T., and Corliss, B.H., 1994, Deposit feeding in selected deep-sea and shallow-water benthic foraminifera: Deep-Sea Research Part I, Oceanographic Research Papers, v. 41, p. 229–241, doi: 10.1016/0967-0637(94)90001-9.
- Gooday, A.J., 1988, A response by benthic Foraminifera to the deposition of phytodetritus in the deep sea: Nature, v. 332, p. 70–73, doi: 10.1038/332070a0.
- Gooday, A.J., 1993, Deep-sea benthic foraminiferal species which exploit phytodetritus: Characteristic features and controls on distribution: Marine Micropaleontology, v. 22, p. 187–205, doi: 10.1016/0377-8398(93)90043-W.
- Gooday, A.J., 1999, Biodiversity of foraminifera and other protists in the deep sea: Scales and patterns: Belgian Journal of Zoology, v. 129, p. 61–80.
- Gooday, A.J., 2002, Biological responses to seasonally varying fluxes of organic matter to the deep sea: A review: Journal of Oceanography, v. 58, p. 305–332, doi: 10.1023/A:1015865826379.
- Gooday, A.J., 2003, Benthic foraminifera (Protista) as tools in deep-water palaeoceanography: Environmental influences on faunal characteristics: Advances in Marine Biology, v. 46, p. 1–90.
- Gooday, A.J., and Rathburn, A.E., 1999, Temporal variability in living deep-sea foraminifera: A review: Earth Science Reviews, v. 46, p. 187–212, doi: 10.1016/S0012-8252(99)00010-0.
- Gooday, A.J., Levin, L.A., Linke, P., and Heeger, T., 1992, The role of benthic foraminifera in deep-sea food webs and carbon cycling, in Rowe, G.T., and Pariente, V., eds., Deep-sea food chains and the global carbon cycle: Dordrecht, Kluwer Academic Publishers, p. 63–91.
- Gooday, A.J., Shires, R., and Jones, A.R., 1997, Large, deep-sea agglutinated Foraminifera: Two differing kinds of organization and their possible ecological significance: Journal of Foraminiferal Research, v. 27, p. 278–291.
- Gooday, A.J., Bett, B.J., Shires, R., and Lambshead, P.J.D., 1998, Deep-sea benthic foraminiferal diversity in the NE Atlantic and NW Arabian Sea: A synthesis: Deep-Sea Research Part II, Topical Studies in Oceanography, v. 45, p. 165–201, doi: 10.1016/S0967-0645(97)00041-6.
- Grassle, J.F., and Maciolek, N.J., 1992, Deep-sea species richness: Regional and local diversity estimates from quantitative bottom samples: American Naturalist, v. 139, p. 313–341, doi: 10.1086/285329.
- Gross, O., 1998, Untersuchungen zur Autooekologie, Wanderung und Bioturbation lebender benthischer Tiefsee-Foraminiferen (Protozoa): Berichte aus dem Zentrum fuer Meeres- und Klimaforschung der Universitaet Hamburg, Reihe E, Hydrobiologie und Fischereiwissenschaft. Nr. 15, 226 p.
- Gross, O., 2000, Influence of temperature, oxygen and food availability on the migrational activity of bathyal benthic foraminifera: Evidence by microcosm experiments: Hydrobiologia, v. 426, p. 123–127, doi: 10.1023/ A:1003930831220.

- Guichard, S., Jorissen, F., Bertrand, P., Gervais, A., Martinez, P., Peypouquet, J.P., Pujol, C., and Vergnaud-Grazzini, C., 1997, Foraminifères benthiques et paléoproductivité: Réflexions sur une carotte de l'upwelling (NW Africain): Compte Rendu de l'Académie des Sciences, Paris, Sciences de la Terre et des Planètes, v. 325, p. 65–60.
- Hallock, P., 1987, Fluctuations in the trophic resource continuum: A factor in global diversity cycles?: Paleoceanography, v. 2, p. 457–471.
- Hallock, P., Premoli-Silva, I., and Boersma, A., 1991, Similarities between planktonic and larger foraminiferal trends through Paleogene paleoceanographic changes: Palaeogeography, Palaeoclimatology, Palaeoecology, v. 83, p. 49–64, doi: 10.1016/0031-0182(91)90075-3.
- Hansen, H.J., 1999, Shell construction in modern calcareous foraminifera, in Sen Gupta, B.K., ed., Modern Foraminifera: Dordrecht, Kluwer Academic Publishers, p. 57–70.
- Hay, W.W., Floegel, S., and Soeding, E., 2005, Is the initiation of glaciation on Antarctica related to a change in the structure of the ocean?: Global and Planetary Change, v. 45, p. 23–33, doi: 10.1016/j.gloplacha.2004.09.005.
- Hayward, B.H., 2001, Global deep-sea extinctions during the Pleistocene ice ages: Geology, v. 29, p. 599–602, doi: 10.1130/0091-7613(2001)029 <0599:GDSEDT>2.0.CO;2.
- Hayward, B.W., 2002, Late Pliocene to Middle Pleistocene extinctions of deep-sea benthic foraminifera ("Stilostomella extinction") in the southwest Pacific: Journal of Foraminiferal Research, v. 32, p. 274–307, doi: 10.2113/32.3.274.
- Hayward, B., 2004, Foraminifera-based estimates of paleobathymetry using Modern Analogue Technique, and the subsidence history of the early Miocene Waitemata Basin: New Zealand Journal of Geology and Geophysics, v. 47, p. 749–767.
- Hedges, J.I., and Keil, R.G., 1995, Sedimentary organic matter preservation: An assessment and speculative synthesis: Marine Chemistry, v. 49, p. 81–115, doi: 10.1016/0304-4203(95)00008-F.
- Heinz, P., Hemleben, Ch., and Kitazato, H., 2002, Response of cultured deep-sea benthic foraminifera to different algal diets: Deep-Sea Research Part I, Oceanographic Research Papers, v. 49, p. 517–537, doi: 10.1016/ S0967-0637(01)00070-X.
- Helly, J., and Levin, L.A., 2004, Global distribution of naturally occurring marine hypoxia on continental margins: Deep-Sea Research Part I, Oceanographic Research Papers, v. 51, p. 1159–1168, doi: 10.1016/j.dsr.2004.03.009.
- Hemleben, C.H., Anderson, O.R., Berthold, W., and Spindler, M., 1986, Calcification and chamber formation in Foraminifera—A brief overview, in Leadbeater, B.S.C., and Riding, R., eds., Biomineralization in lower plants and animals: Oxford, UK, Clarendon Press, Systematics Association Special Volume 30, p. 237–249.
- Herguera, J.C., and Berger, W.H., 1991, Paleoproductivity from benthic foraminifer abundance: Glacial to postglacial change in the west equatorial Pacific: Geology, v. 19, p. 1173–1176, doi: 10.1130/0091-7613(1991)019<1173:PFBFAG>2.3.CO;2.
- Herndl, G.H., Reinthaler, T., Teira, E., van Aken, H., Veth, C., Pernthaler, A., and Pernthaler, J., 2005, Contribution of Archaea to total prokaryotic production in the deep Atlantic Ocean: Applied and Environmental Microbiology, v. 71, p. 2303–2309.
- Hess, S., and Kuhnt, W.A., 1996, Deep-sea benthic foraminiferal recolonization of the 1991 Mt. Pinatubo ash layer: Marine Micropaleontology, v. 28, p. 171–197, doi: 10.1016/0377-8398(95)00080-1.
- Hess, S., Kuhnt, W., Hill, S., Kaminski, M., Holbourn, A., and De Leon, M., 2001, Monitoring the recolonization of the Mt. Pinatubo 1991 ash layer by benthic foraminifera: Marine Micropaleontology, v. 43, p. 119–142, doi: 10.1016/S0377-8398(01)00025-1.
- Hickman, C.A., and Lipps, J.H., 1983, Foraminiferivory: Selective ingestion of foraminifera and test alterations produced by the neogastropod *Oliva*: Journal of Foraminiferal Research, v. 13, p. 108–114.
- Higgins, J.A., and Schrag, D.P., 2004, Model simulations of the global carbon and sulfur cycles: Implications for the Paleocene-Eocene Thermal Maximum [abs.]: Eos (Transactions, American Geophysical Union), Fall Meeting Supplement, v. 85, no. 47, Abstract PP14A-01.
- Hildebrand, A.R., Penfield, G.T., Pilkington, D.A., Camargo, Z.A., Jacobsen, S.B., and Boynton, W.V., 1991, Chicxulub crater: A possible Cretaceous-Tertiary boundary impact crater: Geology, v. 19, p. 867–871, doi: 10.1130/0091-7613(1991)019<0867:CCAPCT>2.3.CO;2.
- Hsü, K.J., He, Q., McKenzie, J., Weissert, H., Perch-Nielsen, K., Oberhaensli, H., Kelts, K., LaBrecque, J., Tauxe, L., Kraehenbuehl, U., Percival, S.F., Wright, R., Karpoff, A.M., Petersen, N., Tucker, P., Poore, R.Z., Gombos,

- A., Pisciotto, K., Carman, M.F., Jr., and Schreiber, E., 1982, Mass mortality and its environmental and evolutionary consequences: Science, v. 216, p. 249–256, doi: 10.1126/science.216.4543.249.
- Hsü, K.J., and McKenzie, J., 1985, A "Strangelove Ocean" in the earliest Tertiary, in Broecker, W.S., and Sundquist, E.T., eds., The carbon cycle and atmospheric CO2: Natural variations, Archean to Present: Geophysical Monograph 32, p. 487–492.
- Hudson, T., and Magoon, L., 2002, Tectonic controls on greenhouse gas flux to the Paleogene atmosphere from the Gulf of Alaska accretionary prism: Geology, v. 30, p. 547–550, doi: 10.1130/0091-7613(2002)030<0547: TCOGGF>2.0.CO;2.
- Hughes, J.A., and Gooday, A.J., 2004, Associations between living benthic foraminifera and dead tests of *Syringammina gracilissima* (Xenophyophorea) in the Darwin Mounds region (NE Atlantic): Deep-Sea Research Part I, Oceanographic Research Papers, v. 51, p. 1741–1758, doi: 10.1016/ j.dsr.2004.06.004.
- Ittekkot, V., 1993, The abiotically driven biological pump in the ocean and short-term fluctuations in atmospheric CO<sub>2</sub> contents: Global and Planetary Change, v. 8, p. 17–25, doi: 10.1016/0921-8181(93)90060-2.
- Ivany, L.C., and Salawitch, R.J., 1993, Carbon isotopic evidence for biomass burning at the K-T boundary: Geology, v. 21, p. 487–490, doi: 10.1130/0091-7613(1993)021<0487:CIEFBB>2.3.CO;2.
- Jablonski, D., 2005, Mass extinctions and macroevolution: Paleobiology, v. 31, p. 192–210, doi: 10.1666/0094-8373(2005)031[0192:MEAM]2.0.CO;2.
- Jackson, G.A., 2001, Effect of coagulation on a model planktonic food web: Deep-Sea Research Part I, Oceanographic Research Papers, v. 48, p. 95– 123, doi: 10.1016/S0967-0637(00)00040-6.
- Jannasch, H., 1994, The microbial turnover of carbon in the deep-sea environment: Global and Planetary Change, v. 9, p. 289–295, doi: 10.1016/0921-8181(94)90022-1.
- Jorissen, F.J., 1999, Benthic foraminiferal microhabitats below the sedimentwater interface, in Sen Gupta, B.K., ed., Modern Foraminifera: Dordrecht, Kluwer Academic Publishers, p. 161–179.
- Jorissen, F.J., and Rohling, E., eds., 2000, Foraminiferal proxies of paleoproductivity: Marine Micropaleontology, v. 40, p. 131–134, doi: 10.1016/ S0377-8398(00)00035-9.
- Jorissen, F.J., de Stigter, H.C., and Widmark, J.G.V., 1995, A conceptual model explaining benthic foraminiferal microhabitats: Marine Micropaleontology, v. 26, p. 3–15, doi: 10.1016/0377-8398(95)00047-X.
- Jorissen, F.J., Wittling, I., Peypouquet, J.P., Rabouille, C., and Relexans, J.C., 1998, Live benthic foraminiferal faunas off Cap Blanc, NW Africa: Community structure and microhabitats: Deep-Sea Research Part I, Oceanographic Research Papers, v. 45, p. 2157–2188, doi: 10.1016/S0967-0637(98)00056-9.
- Jorissen, F.J., Fontanier, C., and Thomas, E., 2007, Paleoceanographical proxies based on deep-sea benthic foraminiferal assemblage characteristics, in Hillaire-Marcel, C., and Vernal, A. de, eds., Proxies in Late Cenozoic paleoceanography (pt. 2): Biological tracers and biomarkers: Amsterdam, in press.
- Kaiho, K., 1991, Global changes of Paleogene aerobic/anaerobic benthic foraminiferal and deep-sea circulation: Palaeogeography, Palaeoclimatology, Palaeoecology, v. 83, p. 65–85, doi: 10.1016/0031-0182(91)90076-4.
- Kaiho, K., 1992, A low extinction rate of intermediate-water benthic foraminifera at the Cretaceous/Tertiary boundary: Marine Micropaleontology, v. 18, p. 229–259, doi: 10.1016/0377-8398(92)90014-B.
- Kaiho, K., 1994a, Planktonic and benthic foraminiferal extinction events during the last 100 m.y. Palaeogeography, Palaeoclimatology, Palaeoecology, v. 111, p. 45–71, doi: 10.1016/0031-0182(94)90347-6.
- Kaiho, K., 1994b, Benthic foraminiferal dissolved oxygen index and dissolved oxygen levels in the modern ocean: Geology, v. 22, p. 719–722, doi: 10.1130/0091-7613(1994)022<0719:BFDOIA>2.3.CO;2.
- Kaiho, K., 1998, Phylogeny of deep-sea calcareous trochospiral benthic foraminifera: Evolution and diversification: Micropaleontology, v. 44, p. 291– 311, doi: 10.2307/1486051.
- Kaiho, K., 1999, Effect of organic carbon flux and dissolved oxygen on the benthic foraminiferal oxygen index (BFOI): Marine Micropaleontology, v. 37, p. 67–76, doi: 10.1016/S0377-8398(99)00008-0.
- Kaiho, K., Arinobu, T., Ishiwatari, R., Morgans, H.E., Okada, H., Takeda, N., Tazaki, K., Zhou, G., Kajiwara, Y., Matsumoto, R., Hirai, A., Niitsuma, N., and Wada, H., 1996, Latest Paleocene benthic foraminiferal extinction and environmental changes at Tawanui, New Zealand: Paleoceanography, v. 11, p. 447–465, doi: 10.1029/96PA01021.

- Kaiho, K., Kajiwara, Y., Tazaki, K., Ueshima, M., Takeda, N., Kawahata, H., Arinobu, T., Ishiwatari, R., Hirai, A., and Lamolda, M.A., 1999, Oceanic primary productivity and dissolved oxygen levels at the Cretaceous/ Tertiary boundary: Their decrease, subsequent warming, and recovery: Paleoceanography, v. 14, p. 511–524, doi: 10.1029/1999PA900022.
- Kaiho, K., Takeda, K., Petrizzo, M.R., and Zachos, J.C., 2006, Anomalous shifts in tropical Pacific planktonic and benthic foraminiferal test size during the Paleocene-Eocene thermal maximum: Palaeogeography, Palaeoclimatology, Palaeoecology, v. 237, 456–464.
- Kajiwara, Y., and Kaiho, K., 1992, Oceanic anoxia at the Cretaceous-Tertiary boundary supported by the sulfur isotope record: Palaeogeography, Palaeoclimatology, Palaeoecology, v. 99, p. 151–162, doi: 10.1016/0031-0182(92)90012-T.
- Kaminski, M.A., and Gradstein, F.M., 2005, Atlas of Paleogene cosmopolitan deep-water agglutinated foraminifera: Grzybowski Foundation Special Publication, v. 10, 547 p.
- Kaminski, M.A., Grassle, J.F., and Whitlash, R.B., 1988, Life history and recolonisation among agglutinated foraminifera in the Panama Basin: Abhandlungen der Geologischen Bundesanstalt, v. 41, p. 229–243.
- Kaminski, M.A., Kuhnt, W.A., and Radley, J.D., 1996, Palaeocene-Eocene deep water agglutinated foraminifera from the Namibian Flysch (Rif, Northern Morocco): Their significance for the palaeoceanography of the Gibraltar Gateway: Journal of Micropalaeontology, v. 15, p. 1–19.
- Karner, M.B., DeLong, E.F., and Karl, D.M., 2001, Archaeal dominance in the mesopelagic zone of the Pacific Ocean: Nature, v. 409, p. 507–510.
- Katz, M.E., Pak, D.K., Dickens, G.R., and Miller, K.G., 1999, The source and fate of massive carbon input during the latest Paleocene thermal maximum: Science, v. 286, p. 1531–1533, doi: 10.1126/science.286.5444.1531.
- Katz, M.E., Cramer, B.S., Mountain, G.S., Katz, S., and Miller, K.G., 2001, Uncorking the bottle: What triggered the Paleocene/Eocene thermal maximum methane release?: Paleoceanography, v. 16, p. 549–562, doi: 10.1029/2000PA000615.
- Katz, M.E., Finkel, Z.V., Grzebyk, D., Knoll, A.H., and Falkowski, P.G., 2004, Evolutionary trajectories and biogeochemical impacts of marine eukaryotic phytoplankton: Annual Reviews of Ecological and Evolutionary Systematics, v. 35, p. 523–526, doi: 10.1146/annurev.ecolsys. 35.112202.130137.
- Katz, M.E., Wright, J.D., Miller, K.G., Cramer, B.S., Fennel, K., and Falkowski, P., 2005, Biological overprint of the geological carbon cycle: Marine Geology, v. 217, p. 323–338, doi: 10.1016/j.margeo.2004.08.005.
- Kawagata, S., Hayward, B.H., Grenfell, H.R., and Sabaa, A., 2005, Mid-Pleistocene extinction of deep-sea foraminifera in the North Atlantic gateway (ODP Sites 980 and 982): Palaeogeography, Palaeoclimatology, Palaeoecology, v. 221, p. 267–291, doi: 10.1016/j.palaeo.2005.03.001.
- Kelly, D.C., Bralower, T.J., Zachos, J.C., Premoli-Silva, I., and Thomas, E., 1996, Rapid diversification of planktonic foraminifera in the tropical Pacific (ODP Site 865) during the late Paleocene thermal maximum: Geology, v. 24, p. 423–426, doi: 10.1130/0091-7613(1996)024<0423: RDOPFI>2.3.CO;2.
- Kelly, D.C., 2002, Response of Antarctic (ODP Site 690) planktonic foraminifera to the Paleocene-Eocene Thermal Maximum: Faunal evidence for ocean/climate change: Paleoceanography, v. 17, 1071, doi: 10.1029/ 2002PA000761.
- Kelly, D.C., Bralower, T.J., and Zachos, J.C., 1998, Evolutionary consequences of the latest Paleocene thermal maximum for tropical planktonic foraminifera: Palaeogeography, Palaeoclimatology, Palaeoecology, v. 141, p. 139–161, doi: 10.1016/S0031-0182(98)00017-0.
- Kelly, D.C., Zachos, J.C., Bralower, T.J., and Schellenberg, S.A., 2005, Enhanced terrestrial weathering/runoff and surface-ocean carbonate production during the recovery stages of the Paleocene-Eocene Thermal Maximum: Paleoceanography, v. 20, p. PA4023, doi: 10.1029/2005PA001163.
- Kemp, A.E.S., Baldauf, J.G., and Pearce, R.B., 1995, Origins and paleoceanographic significance of laminated diatom ooze from the eastern equatorial Pacific: Proceedings of the Ocean Drilling Program, v. 138, p. 641–663.
- Kemp, A.E.S., Pike, J., Pearce, R.B., and Lange, C.B., 2000, The "Fall Dump"—A new perspective on the role of a "shade flora" in the annual cycle of diatom production and export flux: Deep-Sea Research Part II, Topical Studies in Oceanography, v. 47, p. 2129–2154, doi: 10.1016/S0967-0645(00)00019-9.
- Kennett, J.P., and Stott, L.D., 1991, Abrupt deep-sea warming, palaeoceanographic changes and benthic extinctions at the end of the Palaeocene: Nature, v. 353, p. 225–229, doi: 10.1038/353225a0.

- Kent, D.V., Cramer, B., Lanci, L., Wang, D., Wright, J., and van der Voo, R., 2003, A case for a comet impact trigger for the Paleocene/Eocene Thermal maximum and carbon isotope excursion: Earth and Planetary Science Letters, v. 211, p. 13–26, doi: 10.1016/S0012-821X(03)00188-2.
- Kitazato, H., 1988, Locomotion of some benthic foraminifera in and on sediments: Journal of Foraminiferal Research, v. 18, p. 344–349.
- Kitchell, J.A., Clark, D.L., and Gombos, A.M., 1986, Biological selectivity of extinction: A link between background and mass extinction: Palaios, v. 1, p. 504–511.
- Klaas, C., and Archer, D.E., 2002, Association of sinking organic matter with various types of mineral ballast in the deep sea; implications for the rain ratio: Global Biogeochemical Cycles, v. 16, p. 1116, doi: 10.1029/ 2001GB001765.
- Koch, P.L., Zachos, J.C., and Gingerich, P.D., 1992, Correlation between isotope records in marine and continental carbon reservoirs near the Palaeocene-Eocene boundary: Nature, v. 358, p. 319–322, doi: 10.1038/358319a0.
- Koch, P.L., Clyde, W.C., Hepple, R.P., Fogel, M.L., Wing, S.L., and Zachos, J.C., 2003, Carbon and oxygen isotope records from paleosols spanning the Paleocene-Eocene boundary, Bighorn Basin, Wyoming, in Wing, S.L., Gingerich, P.D., Schmitz, B., and Thomas, E., eds., Causes and consequences of globally warm climates of the Paleogene: Geological Society of America Special Paper 369, p. 49–64.
- Kolber, Z.S., Van Dover, C.L., Niederman, R.A., and Falkowski, P.G., 2000, Bacterial photosynthesis in surface waters of the open ocean: Nature, v. 407, p. 177–179.
- Kristensen, E., Ahmed, S.I., and Devol, A.H., 1995, Aerobic and anaerobic decomposition of organic matter in marine sediment: Which is faster?: Limnology and Oceanography, v. 40, p. 1430–1437.
- Kuhnt, W., 1992, Abyssal recolonization by benthic foraminifera after the Cenomanian/Turonian boundary anoxic event in the North Atlantic: Marine Micropaleontology, v. 19, p. 257–274, doi: 10.1016/0377-8398 (92)90032-F.
- Kuhnt, W., and Kaminski, M.A., 1996, The response of benthic foraminifera to the K/T boundary event—A review, in Jardiné, S., Klasz, I. de, Debenay, J.P, eds., Géologie de l'Afrique et de l'Atlantique Sud. Bulletin des Centres de Recherches Exploratoire et Productive, Elf-Aquitaine, Mémoires, v. 16, p. 433–442.
- Kump, L.R., and Arthur, M.A., 1997, Global chemical erosion during the Cenozoic: Weatherability balances the budgets, in Ruddiman, W.R., ed., Tectonic uplift and climate change: New York, Plenum Press, p. 399–426.
- Kurtz, A., Kump, L., Arthur, M., Zachos, J., and Paytan, A., 2003, Early Cenozoic decoupling of the global carbon and sulfur cycles: Paleoceanography, v. 18, p. 1090, doi: 10.1029/2003PA000908.
- Lampitt, R.S., and Antia, A.N., 1997, Particle flux in deep seas: Regional characteristics and temporal variability: Deep-Sea Research Part I, Oceanographic Research Papers, v. 44, p. 1377–1403, doi: 10.1016/S0967-0637(97)00020-4.
- Laws, E.A., Falkowski, P.G., Smith, W.O., Jr., Dicklow, H., and McCarthy, J., 2000, Temperature effects on export production in the open ocean: Global Biogeochemical Cycles, v. 14, p. 1231–1246, doi: 10.1029/1999GB001229.
- Lee, J.J., 1980, Nutrition and physiology of the foraminifera, in Levansowsky, M., and Hunter, S.H., eds., Biochemistry and physiology of Protozoa: New York, Academic Press, p. 43–66.
- Levin, L.A., 2003, Oxygen minimum zone benthos: Adaptation and community response to hypoxia: Oceanography and Marine Biology: An Annual Review, v. 41, p. 1–45.
- Levin, L.A., Etter, R.J., Rex, M.A., Gooday, A.J., Smith, C.R., Pineda, J., Stuart, C.T., Hessler, R.R., and Pawson, D., 2001, Environmental influences on regional deep-sea species diversity: Annual Review of Ecology and Systematics, v. 32, p. 51–93, doi: 10.1146/annurev.ecolsys. 32.081501.114002.
- Levinton, J.S., 1996, Trophic groups and the end-Cretaceous extinction: Did deposit feeders have it made in the shade?: Paleobiology, v. 22, p. 104–112.
- Levitus, S., Antonov, J.I., Boyer, T.P., and Stephens, C., 2000, Warming of the world ocean: Science, v. 287, p. 2225–2229, doi: 10.1126/science. 287.5461.2225.
- Linke, P., and Lutze, G.F., 1993, Microhabitats of benthic foraminifera—A static concept or a dynamic adaptation to optimize food acquisition?: Marine Micropaleontology, v. 20, p. 215–234, doi: 10.1016/0377-8398 (93)90034-U.

- Linke, P., Altenbach, A.V., Graf, G., and Heeger, T., 1995, Response of deepsea benthic foraminifera to a simulated sedimentation event: Journal of Foraminiferal Research, v. 25, p. 75–82.
- Loeb, V., Siegel, V., Holm-Hansen, O., Hewitt, R., Fraser, W., Trivelpiece, W., and Trivelpiece, S., 1997, Effects of sea-ice extent and krill or salp dominance on the Antarctic food web: Nature, v. 387, p. 897–900, doi: 10.1038/43174.
- Lohmann, G.P., 1978, Abyssal benthonic foraminifera as hydrographic indicators in the western South Atlantic: Journal of Foraminiferal Research, v. 8, p. 6–34.
- Lomax, B., Beerling, D.J., Upchurch, G., Jr., and Bliesner, B., 2001, Rapid (10-yr) recovery of terrestrial productivity in a simulation study of the terminal Cretaceous impact event: Earth and Planetary Science Letters, v. 192, p. 137–144, doi: 10.1016/S0012-821X(01)00447-2.
- Loubere, P., 1991, Deep-sea benthic foraminiferal assemblage response to a surface ocean productivity gradient: A test: Paleoceanography, v. 6, p. 193–204.
- Loubere, P., 1994, Quantitative estimation of surface ocean productivity and bottom water oxygen concentration using benthic foraminifera: Paleoceanography, v. 9, p. 723–737, doi: 10.1029/94PA01624.
- Loubere, P., 1996, The surface ocean productivity and bottom water oxygen signals in deep water benthic foraminiferal assemblages: Marine Micropaleontology, v. 28, p. 247–261, doi: 10.1016/0377-8398(96)00004-7.
- Loubere, P., 1998, The impact of seasonality on the benthos as reflected in the assemblages of deep-sea foraminifera: Deep-Sea Research Part I, Oceanographic Research Papers, v. 45, p. 409–432, doi: 10.1016/S0967-0637(97)00092-7.
- Loubere, P., and Fariduddin, M., 1999, Quantitative estimation of global patterns of surface ocean biological productivity and its seasonal variation on timescales from centuries to millennia: Global Biogeochemical Cycles, v. 13, p. 115–133, doi: 10.1029/1998GB900001.
- Lourens, L., Sluijs, A., Kroon, D., Zachos, J.C., Thomas, E., Roehl, U., Bowles, J., and Raffi, I., 2005, Astronomical modulation of late Palaeocene to early Eocene global warming events: Nature, v. 435, p. 1083–1087, doi: 10.1038/nature03814.
- Mackensen, A., Schmiedl, G., Harloff, J., and Giese, M., 1995, Deep-sea foraminifera in the South Atlantic Ocean: Ecology and assemblage generation: Micropaleontology, v. 41, p. 342–358, doi: 10.2307/1485808.
- Magioncalda, R., Dupuis, C., Smith, T., Steurbaut, E., and Gingerich, P.D., 2004, Paleocene-Eocene carbon isotope excursion in organic carbon and pedogenic carbonate: Direct comparison in a continental stratigraphic section: Geology, v. 32, p. 553–556, doi: 10.1130/G20476.1.
- Maslin, M.A., and Swann, G.E.A., 2006, Stable isotopes in marine sediments, *in* Leng, M.J., ed., Isotopes in Palaeoenvironmental Research: Dordrecht, Netherlands, Springer, p. 227–290.
- Matsumoto, R., 1995, Causes of the δ<sup>13</sup>C anomalies of carbonates and a new paradigm "gas hydrate hypothesis": Journal of the Geological Society of Japan, v. 101, p. 902–924.
- Max, M.D., Dillon, W.P., Nishimura, C., and Hurdle, B.G., 1999, Sea-floor methane blow-out and global firestorm at the K-T boundary: Geo-Marine Letters, v. 18, p. 285–291, doi: 10.1007/s003670050081.
- Milkov, A., 2004, Global estimates of hydrate-bound gas in marine sediments: How much is really out there?: Earth Science Reviews, v. 66, p. 183–197, doi: 10.1016/j.earscirev.2003.11.002.
- Miller, K.G., Katz, M.E., and Berggren, W.A., 1992, Cenozoic deep-sea benthic foraminifera; a tale of three turnovers, *in* Studies in benthic foraminifera, BENTHOS '90, Sendai: Kanakawa, Japan, Tokai University Press, p. 67–75.
- Moodley, L., van der Zwaan, Rutten, G.M.W., Boom, R.C.E., and Kempers, A.J., 1998, Subsurface activity of benthic foraminifera in relation to porewater oxygen content: Laboratory experiments: Marine Micropaleontology, v. 34, p. 91–106.
- Moodley, L., Boschker, H.T.S., Middleburg, J.J., Pel, R., Herman, P.M.J., De Deckere, E., and Heip, C.H.R., 2000, Ecological significance of benthic foraminifera: <sup>13</sup>C labeling experiments: Marine Ecology Progress Series, v. 202, p. 289–295.
- Moodley, L., Middelburg, J.J., Boschker, H.T.S., and Duineveld, G.C.A., Pel, R., Herman, P.M.J., and Heip, C.H.R., 2002, Bacteria and Foraminifera: Key players in a short-term deep-sea benthic response to phytodetritus: Marine Ecological Progress Series, v. 236, p. 23–29.
- Morigi, C., Jorissen, F.J., Gervais, A., Guichard, S., and Borsetti, A.M., 2001, Benthic foraminiferal faunas in surface sediments off NW Africa: Rela-

- tionship with organic flux to the sea floor: Journal of Foraminiferal Research, v. 31, p. 350–368, doi: 10.2113/0310350.
- Murray, J., 1895, Report of the Scientific Results of the Voyage of H.M.S. Challenger during the Years 1873–76 under the command of Captain George S. Nares, R.N. F.R.S. and the late Captain Frank Tourle Thomson, R.N. Prepared under the Superintendence of the late Sir C. Wyville Thomson, Knt., F.R.S., &c. Regius Professor of Natural History in the University of Edinburgh, Director of the Civilian Scientific Staff on board and now of John Murray, LL.D., Ph.D. &c. Available online at http://www.19thcenturyscience.org/HMSC/HMSC-INDEX/index-linked.htm with linked indices to all botanical and zoological reports.
- Murray, J.W., 1991, Ecology and palaeoecology of benthic foraminifera: Harlow, UK, Longman, 397 p.
- Murray, J.W., 2001, The niche of benthic foraminifera, critical thresholds and proxies: Marine Micropaleontology, v. 41, p. 1–7, doi: 10.1016/S0377-8398(00)00057-8.
- Murray, J., Young, J., Newton, J., Dunne, J., Chapin, T., Paul, B., and McCarthy, J.J., 1996, Export flux of particulate organic carbon from the central equatorial Pacific determined using a combined drifting trap-<sup>234</sup>Th approach: Deep-Sea Research Part II, Topical Studies in Oceanography, v. 43, p. 1095–1132, doi: 10.1016/0967-0645(96)00036-7.
- Nomaki, H., Heinz, P., Nakatsuka, T., Shimanaga, M., and Kitazato, H., 2005, Species-specific ingestion of organic carbon by deep-sea benthic foraminifera and meiobenthos: In situ tracer experiments: Limnology and Oceanography, v. 50, p. 134–146.
- Nomura, R., 1991, Paleoceanography of Upper Maestrichtian to Eocene benthic foraminiferal assemblages at sites 752, 753 and 754, Eastern Indian Ocean: Proceedings of the Ocean Drilling Program, Scientific results, Volume 121: College Station, Texas, Ocean Drilling Program, p. 3–29.
- Nomura, R., 1995, Paleogene to Neogene deep-sea paleoceanography in the eastern Indian Ocean: Benthic foraminifera from ODP Sites 747, 757 and 758: Micropaleontology, v. 41, p. 251–290, doi: 10.2307/1485862.
- Nomura, R., and Takata, H., 2005, Data Report: Paleocene/Eocene benthic foraminifers, ODP Leg 199, Sites 1215, 1220, and 1221, Equatorial Central Pacific Ocean, in Wilson, P.A., Lyle, M., and Firth, J.V., eds., Proceedings of the Ocean Drilling Program, Scientific results, Volume 199: College Station, Texas, Ocean Drilling Program, p. 1–34, doi: 10.2973/odp.proc. sr.199.223.2005.
- Norris, R.D., and Berger, W.H., 2003, Methane blowout during the End-Cretaceous Meteorite impact? Oceans 2003, Proceedings, v. 1: San Diego, California, p. 399–402, doi: 10.1109/OCEANS.2003.178601.
- Norse, E.A., 1994, Capsizing the cradle of life: Global Biodiversity, v. 4, p. 4–7.
  Nunes, F., and Norris, R.D., 2006, Abrupt reversal in ocean overturning during the Palaeocene/Eocene warm period: Nature, v. 439, p. 60–63, doi: 10.1038/nature04386.
- Ohga, T., and Kitazato, H., 1997, Seasonal changes in bathyal foraminiferal populations in response to the flux of organic matter (Sagami Bay, Japan): Terra Nova, v. 9, p. 33–37, doi: 10.1046/j.1365-3121.1997.d01-6.x.
- Ohkushi, K., Thomas, E., and Kawahata, H., 1999, Abyssal benthic foraminifera from the Northwestern Pacific (Shatsky Rise) during the last 298 kyr: Marine Micropaleontology, v. 38, p. 119–147, doi: 10.1016/S0377-8398(99)00040-7.
- Orr, J.C., Fabry, V.J., Aumont, O., Bopp. L., Doney, S.C., Feely, R.A., Gnanadesikan, A., Gruber, N., Ishida, A., Joos, F., Key, R.M., Lindsay, K., Maier-Reimer, E., Matear, R., Monfray, P., Mouchet, A., Najjar, R., Plattner, G.-K., Rodgers, K.B., Sabine, C.L., Sarmiento, J.L., Schlitzer, R., Slater, R.D., Totterdell, I.J., Weirig, M.-F., Yamanaka, Y., and Yool, A., 2005, Anthropogenic ocean acidification over the twenty-first century and its impact on calcifying organisms: Nature, v. 437, p. 681–686.
- Pagani, M., Zachos, J.C., Freeman, K.H., Tipple, B., and Bohaty, S., 2005, Marked decline in atmospheric carbon dioxide concentrations during the Paleogene: Science, v. 309, p. 600–603.
- Pagani, M., Pedentchouk, N., Huber, M., Sluijs, A., Schouten, S., Brinkhuis, H., Sinninghe Damste, J.S., Dickens, G.R., and the Expedition 302 Scientists, 2006, Arctic hydrology during global warming at the Palaeocene/Eocene thermal maximum: Nature, v. 442, p. 671–675.
- Passow, U., 2004, Switching perspectives; do mineral fluxes determine particulate carbon fluxes or vice versa?: Geochemistry, Geophysics, Geosystems, v. 5, Q04002, doi: 10.1029/2003GC000670.
- Pawlowski, J., and Holzmann, M., 2002, Molecular phylogeny of Foraminifera—A review: European Journal of Protistology, v. 38, p. 1–10, doi: 10.1078/0932-4739-00857.

- Pawlowski, J., Bolivar, I., Fahrni, J., and de Vargas, C., 1999, Naked foraminiferans revealed: Nature, v. 399, p. 27, doi: 10.1038/19881.
- Pawlowski, J., Holzmann, M., Berney, C., Fahrni, J., Gooday, A.J., Cedhagen, T., Habura, A., and Bowser, S.S., 2003, The evolution of early Foraminifera: Proceedings of the National Academy of Sciences USA, v. 100, p. 11,494–11,498, doi: 10.1073/pnas.2035132100.
- Perch-Nielsen, K., McKenzie, J., and Ĥe, Q., 1982, Biostratigraphy and isotope stratigraphy and the "catastrophic" extinction of calcareous nannoplankton at the Cretaceous-Tertiary boundary, *in* Silver, L.T., and Schultz, P.H., eds., Geological implications of impacts of large asteroids and comets on the Earth: Geological Society of America Special Paper 190, p. 353–371.
- Peryt, D., Lahodynsky, R., and Durakiewicz, T., 1997, Deep-water agglutinated foraminiferal changes and stable isotope profiles across the Cretaceous/ Paleogene boundary in the Rotwandgraben section, Eastern Alps (Austria): Palaeogeography, Palaeoclimatology, Palaeoecology, v. 132, p. 287–307, doi: 10.1016/S0031-0182(97)00056-4.
- Peryt, D., Alegret, L., and Molina, E., 2002, The Cretaceous/Paleogene (K/P) boundary at Aïn Settara, Tunisia: Restructuring of benthic foraminiferal assemblages: Terra Nova, v. 14, p. 101–107, doi: 10.1046/j.1365-3121.2002.00394.x.
- Petchey, O.L., McPhearson, T., Casey, T.M., and Morin, P.J., 1999, Environmental warming alters food-web structure and ecosystem function: Nature, v. 402, p. 69–72, doi: 10.1038/47023.
- Phipps Morgan, J., Reston, T.J., and Ranero, C.R., 2004, Contemporaneous mass extinctions, continental flood basalts, and 'impact signals': Are mantle plume-induced lithospheric gas explosions the causal link?: Earth and Planetary Science Letters, v. 217, p. 263–284, doi: 10.1016/S0012-821X(03)00602-2.
- Phleger, F.B., Parker, F.L., and Peirson, J.F., 1947–1948, 1953, North Atlantic foraminifera: Reports of the Swedish Deep-Sea Expedition, v. 7, p. 3–122.
- Rathburn, A.E., and Corliss, B.H., 1994, The ecology of living (stained) deepsea benthic foraminifera from the Sulu Sea: Paleoceanography, v. 9, p. 87–150, doi: 10.1029/93PA02327.
- Rathburn, A.E., Levin, L.A., Held, Z., and Lohmann, K.C., 2000, Benthic foraminifera associated with cold methane seeps on the northern California margin: Ecology and stable isotope composition: Marine Micropaleontology, v. 38, p. 247–266, doi: 10.1016/S0377-8398(00)00005-0.
- Rathburn, A.E., Williams, D.S., Perez, E., Levin, L.A., Gieskes, J.M., Martin, J.B., Ziebis, W., Smith, C.R., and Baco, A., 2005, Of dead whales, seeps and foraminifera: Comparisons of the ecology of whale falls and methane seeps on the eastern Pacific margin: Geological Society of America Abstracts with Programs, v. 37, no. 7, p. 189.
- Rex, M.A., Etter, R.J., and Stuart, C.T., 1997, Large scale patterns of species diversity in the deep sea, in Ormond, R.F.G., Gage, J.D., and Angel, M.V., eds., Marine biodiversity: Patterns and processes: Cambridge, UK, Cambridge University Press, p. 94–121.
- Rex, M.A., Stuart, C.T., and Coyne, G., 2000, Latitudinal gradients of species richness in deep-sea benthos of the North Atlantic: Proceedings of the National Academy of Sciences USA, v. 97, p. 4082–4085, doi: 10.1073/ pnas.050589497.
- Rex, M.A., McClain, C.R., Johnson, N.A., Etter, R.J., Allen, J.A., Bouchet, P., and Warén, A., 2005, A source-sink hypothesis for abyssal biodiversity: American Naturalist, v. 165, p. 163-178
- Rice, A.L., Thurston, M.H., and Bett, B.J., 1994, The IOSDL DEEPSEAS programme: Introduction and photographic evidence for the presence and absence of a seasonal input of phytodetritus at contrasting sites in the northeastern Atlantic: Deep-Sea Research Part I, Oceanographic Research Papers, v. 41, p. 1305–1320, doi: 10.1016/0967-0637(94)90099-X.
- Robison, B.H., Reisenbichler, K.R., and Sherlock, R.E., 2005, Giant larvacean houses: Rapid carbon transport to the deep sea floor: Science, v. 308, p. 1609–1611, doi: 10.1126/science.1109104.
- Rohling, E., and Cooke, S., 1999, Stable oxygen and carbon isotopes in foraminiferal carbonate shells, *in* Sen Gupta, B.K., ed., Modern Foraminifera: Dordrecht, Kluwer Academic Publishers, p. 239–258.
- Roehl, U., Bralower, T.J., Norris, R.D., and Wefer, G., 2000, New chronology for the late Paleocene thermal maximum and its environmental implications: Geology, v. 28, p. 927–930, doi: 10.1130/0091-7613(2000)028<0927: NCFTLP>2.3.CO;2.
- Roehl, U., Westerhold, T., Monechi, S., Thomas, E., Zachos, J.C., and Donner, B., 2005, The third and final early Eocene thermal maximum: Characteristics, timing, and mechanisms of the "X" event: Geological Society of America Abstracts with Programs, v. 37, no. 7, p. 264.

- Roth, S., and Dymond, J., 1989, Transport and settling of organic material in a deep-sea hydrothermal plume: Evidence from particle flux measurements: Deep-Sea Research, v. 36, p. 1237–1254, doi: 10.1016/0198-0149(89)90103-9.
- Sabine, C.L., Feely, R.A., Gruber, N., Key, R.M., Lee, K., Bullister, J.L., Wanninkhof, R., Wong, C.S., Wallace, D.W.R., Tilbrook, B., Millero, F.J., Peng, T.-H., Kozyr, A., Ono, T., and Rios, A.F., 2004, The oceanic sink for anthropogenic CO<sub>2</sub>: Science, v. 305, p. 367–371, doi: 10.1126/science.1097403.
- Sanders, H.L., Hessler, R.R., and Hampson, G.R., 1965, An introduction to the study of the deep-sea faunal assemblages along the Gay Head–Bermuda transect: Deep Sea Research, v. 12, p. 845–867.
- Sarmiento, J., Slater, R., Barber, R., Bopp, L., Doney, S.C., Hirst, A.C., Kleypas, J., Matear, R., Mikolajewicz, U., Monfray, P., Soldatov, V., Spall, S.A., and Stouffer, R., 2004, Response of ocean ecosystems to climate warming: Global Biogeochemical Cycles, v. 18, p. GB3003, doi: 10.1029/2003GB002134.
- Schmiedl, G., and Mackensen, A., 1997, Late Quaternary paleoproductivity and deep water circulation in the eastern South Atlantic Ocean: Evidence from benthic foraminifera: Palaeogeography, Palaeoclimatology, Palaeoecology, v. 130, p. 43–80, doi: 10.1016/S0031-0182(96)00137-X.
- Schmiedl, G., Mackensen, A., and Mueller, P.J., 1997, Recent benthic foraminifera from the eastern South Atlantic Ocean: Dependence on food and water masses: Marine Micropaleontology, v. 32, p. 249–287, doi: 10.1016/S0377-8398(97)00023-6.
- Schmiedl, G., de Bovee, F., Buscail, R., Charriere, B., Hemleben, C., Medernach, L., and Picon, P., 2000, Trophic control of benthic foraminiferal abundance and microhabitat in the bathyal Gulf of Lions, western Mediterranean Sea: Marine Micropaleontology, v. 40, p. 167–188, doi: 10.1016/S0377-8398(00)00038-4.
- Schmidt, D.N., Thierstein, H.R., Bollman, J., and Schiebel, R., 2004, Abiotic forcing of plankton evolution in the Cenozoic: Science, v. 303, p. 207– 210, doi: 10.1126/science.1090592.
- Schmitz, B., Peucker-Ehrenbrink, B., Heilmann-Clausen, C., Aberg, G., Asaro, F., and Lee, C.T., 2004, Basaltic explosive volcanism, but no comet impact at the Paleocene-Eocene boundary: High resolution chemical and isotope records from Egypt, Spain and Denmark: Earth and Planetary Science Letters, v. 225, p. 1–17, doi: 10.1016/j.epsl.2004.06.017.
- Schnitker, D., 1974, West Atlantic abyssal circulation during the last 120,000 years: Nature, v. 248, p. 385–387, doi: 10.1038/248385a0.
- Schnitker, D., 1994, Deep-sea benthic foraminifers: Food and bottom water masses, *in* Zahn, R., Pedersen, T.F., Kaminski, M.A., and Labeyrie, L, eds., Carbon cycling in the glacial ocean: Constraints on the ocean's role in global change: Berlin, Springer-Verlag, NATO ASI Series, I 17, p. 539–554
- Schoenfeld, J., 1996, Structure and dynamics of the last turnover in deep-sea benthic foraminiferal assemblages, *in* Moguielksy, E.A., and Whatley, R., eds., Microfossils and oceanic environments: Aberystwyth, Wales, University of Wales, Aberystwyth Press, p. 27–37.
- Schoenfeld, J., 2002, A new benthic foraminiferal proxy for near-bottom current velocities in the Gulf of Cadiz, northeastern Atlantic Ocean: Deep-Sea Research Part I, Oceanographic Research Papers, v. 49, p. 1853–1875, doi: 10.1016/S0967-0637(02)00088-2.
- Schröder, C.J., Scott, D.B., and Medioli, F.S., 1987, Can smaller benthic foraminifera be ignored in paleoenvironmental analyses?: Journal of Foraminiferal Research, v. 17, p. 101–105.
- Sen Gupta, B.K., ed., 1999a, Modern Foraminifera: Dordrecht, Kluwer Academic Publishers, 371 p.
- Sen Gupta, B.K., 1999b, Systematics of modern Foraminifera, in Sen Gupta, B.K., ed., Modern Foraminifera: Dordrecht, Kluwer Academic Publishers, p. 7–35.
- Sen Gupta, B.K., and Machain-Castillo, M.L., 1993, Benthic foraminifera in oxygen-poor habitats: Marine Micropaleontology, v. 20, p. 183–201, doi: 10.1016/0377-8398(93)90032-S.
- Shipboard Scientific Party ODP Leg 198, 2002, Extreme warmth in the Cretaceous and Paleogene: A depth transect on Shatsky Rise, Central Pacific: College Station, Texas, Ocean Drilling Program, Proceedings of the Ocean Drilling Program, Initial reports, v. 198, http://www-odp.tamu.edu/publications/198\_IR/198ir.htm.
- Shipboard Scientific Party ODP Leg 208, 2004, Leg 208: Early Cenozoic extreme climates: The Walvis Ridge Transect, 6 March-6 May 2003: College Station, Texas, Ocean Drilling Program, Proceedings of the

- Ocean Drilling Program, Initial reports, v. 208, http://www-odp.tamu.edu/publications/208\_IR/208ir.htm.
- Sluijs, A., Schouten, S., Pagani, M., Woltering, M., Brinkhuis, H., Sinninghe-Damste, J.S., Dickens, G.R., Huber, M., Reichart, G.-J., Stein, R., Matthiessen, J., Lourens, L.J., Pedentchouk. N., Backman, J., Moran, K., and Expedition 302 scientists, 2006, Subtropical Arctic Ocean temperatures during the Palaecene/Eocene Thermal Maximum: Nature, v. 441, p. 610–613.
- Sluijs, A., Bowen, G.J., Brinkhuis, H., Lourens, L.J., and Thomas, E., 2007, The Palaeocene-Eocene Thermal maximum super greenhouse: biotic and geochemical signatures, age models and mechanisms of climate change: Geological Society [London] Special Publication (in press).
- Smart, C.W., 2002, Environmental applications of deep-sea benthic foraminifera, in Haslett, S.K., ed., Quaternary environmental micropalaeontology: London, Arnold, p. 14–58.
- Smart, C.W., King, S.C., Gooday, A.J., Murray, J.W., and Thomas, E., 1994, A benthic foraminiferal proxy of pulsed organic matter paleofluxes: Marine Micropaleontology, v. 23, p. 89–99, doi: 10.1016/0377-8398(94)90002-7.
- Smith, C.R., and Baco, A.R., 2003, Ecology of whale falls at the deep-sea floor, in Gibson, R.N., and Atkinson, R.J.A., eds., Oceanography and Marine Biology: An Annual Review, v. 41, p. 311–354.
- Smith, C.R., Berelson, W., DeMaster, D.J., Dobbs, F.C., Hammond, D., Hoover, D.J., Pope, R.H., and Stephens, M., 1997, Latitudinal variations in benthic processes in the abyssal equatorial Pacific: Control by biogenic particle flux: Deep-Sea Research Part I, Oceanographic Research Papers, v. 44, p. 2295–2317, doi: 10.1016/S0967-0645(97)00022-2.
- Smith, K.L., and Kaufmann, R.S., 1999, Long-term discrepancy between food supply and demand in the deep eastern North Pacific: Science, v. 284, p. 1174–1177, doi: 10.1126/science.284.5417.1174.
- Smith, K.L., Baldwin, R.J., Karl, D.M., and Boetius, A., 2002, Benthic community responses to pulses in pelagic food supply: North Pacific Subtropical Gyre: Deep-Sea Research Part I, Oceanographic Research Papers, v. 49, p. 971–990, doi: 10.1016/S0967-0637(02)00006-7.
- Snelgrove, P.V.R., and Smith, C.R., 2002, A riot of species in an environmental calm; the paradox of the species-rich deep-sea floor: Oceanography and Marine Biology, v. 40, p. 311–342.
- Speijer, R.P., and Schmitz, B., 1998, A benthic foraminiferal record of Paleocene sea level and trophic/redox conditions at Gebel Aweina, Egypt: Palaeogeography, Palaeoclimatology, Palaeoecology, v. 137, p. 79–101, doi: 10.1016/S0031-0182(97)00107-7.
- Speijer, R.P., and Van der Zwaan, G.J., 1996, Extinction and survivorship of Southern Tethyan benthic foraminifera across the Cretaceous/Paleogene boundary, *in* Hart, M.B., ed., Biotic recovery from mass extinction events: Geological Society [London] Special Publication 102, p. 343–371.
- Speijer, R.P., Schmitz, B., and van der Zwaan, G.J., 1997, Benthic foraminiferal repopulation in response to latest Paleocene Tethyan anoxia: Geology, v. 25, p. 683–686, doi: 10.1130/0091-7613(1997)025<0683: BFEARI>2.3.CO;2.
- Speijer, R.P., and Wagner, T., 2002, Sea-level changes and black shales associated with the late Paleocene thermal maximum (LPTM): Organic geochemical and micropaleontologic evidence from the southern Tethyan margin (Egypt-Israel), *in* Koeberl, C., and MacLeod, K., eds., Catastrophic events and mass extinctions: Impacts and beyond: Geological Society of America Special Paper 356, p. 533–550.
- Stoll, H.M., and Bains, S., 2003, Coccolith Sr/Ca records of productivity during the Paleocene-Eocene thermal maximum from the Weddell Sea: Paleoceanography, v. 18, p. 1049, doi: 10.1029/2002PA000875, doi: 10.1029/2002PA000875.
- Stoll, H.M., and Ziveri, P., 2002, Separation of monospecific and restricted coccolith assemblages from sediments using differential settling velocity: Marine Micropaleontology, v. 46, p. 209–221, doi: 10.1016/S0377-8398(02)00040-3.
- Streeter, S.S., 1973, Bottom water and benthonic foraminifera in the North Atlantic—Glacial-interglacial contrasts: Quaternary Research, v. 3, p., 131–141.
- Stupin, S.I., and Muzylöv, N.G., 2001, The late Paleocene Ecologic crisis in epicontinental basins of the Eastern Peri-Tethys: Microbiota and accumulation conditions of sapropelitic bed: Stratigraphy and Geological Correlation, v. 9, no. 5, p. 501–507.
- Suhr, S.B., Pond, D.W., Gooday, A.J., and Smith, C.R., 2003, Selective feeding by benthic foraminifera on phytodetritus on the western Antarctic Peninsula shelf: Evidence from fatty acid biomarker analysis: Marine Ecology Progress Series, v. 262, p. 153–162.

- Svensen, H., Planke, S., Malthe-Sorenssen, A., Jamtveit, B., Myklebust, R., Rasmussen-Eidem, T., and Rey, S.S., 2004, Release of methane from a volcanic basin as a mechanism for initial Eocene global warming: Nature, v. 429, p. 542–545, doi: 10.1038/nature02566.
- Tappan, H., 1986, Phytoplankton: Below the salt at the global table: Journal of Paleontology, v. 60, p. 545–554.
- Tappan, H., and Loeblich, A.R., Jr., 1988, Foraminiferal evolution, diversification, and extinction: Journal of Paleontology, v. 62, p. 695–714.
- Thiel, H., Pfannkuche, O., Theeg, R., and Schriever, G., 1987, Benthic metabolism and standing stock in the central and northern Red Sea: Marine Ecology, v. 8, p. 1–20.
- Thierstein, H., 1981, Late Cretaceous nannoplankton and the change at the Cretaceous-Tertiary boundary: Society of Economic Paleontologists and Mineralogists Special Publication 32, p. 355–394.
- Thomas, D.J., Bralower, T.J., and Zachos, J.C., 1999, New evidence for subtropical warming during the late Paleocene thermal maximum: Stable isotopes from Deep Sea Drilling Project 527: Walvis Ridge: Paleoceanography, v. 14, p. 561–570, doi: 10.1029/1999PA900031.
- Thomas, E., 1985, Late Eocene to Recent deep-sea benthic foraminifers from the central equatorial Pacific Ocean: Initial Reports of the Deep Sea Drilling Project, v. 85, p. 655–679.
- Thomas, E., 1986, Changes in composition of Neogene benthic foraminiferal faunas in equatorial Pacific and north Atlantic: Palaeogeography, Palaeoclimatology, Palaeoecology, v. 53, p. 47–61, doi: 10.1016/0031-0182(86)90038-6.
- Thomas, E., 1987, Late Oligocene to Recent benthic foraminifers from DSDP Sites 608 and 610, northeastern Atlantic Ocean: Initial Reports Deep Sea Drilling Project, v. 94, p. 997–1032.
- Thomas, E., 1989, Development of Cenozoic deep-sea benthic foraminiferal faunas in Antarctic waters: Geological Society [London] Special Publication 47, p. 283–296.
- Thomas, E., 1990a, Late Cretaceous through Neogene deep-sea benthic foraminifers (Maud Rise, Weddell Sea, Antarctica): Proceedings of the Ocean Drilling Program, Scientific results, Volume 113: College Station, Texas, Ocean Drilling Program, p. 571–594.
- Thomas, E., 1990b, Late Cretaceous–early Eocene mass extinctions in the deep sea, in Sharpton, V.L., and Ward, P.D, eds., Global catastrophes in earth history: Geological Society of America Special Publication 247, p. 481–495.
- Thomas, E., 1992a, Cenozoic deep-sea circulation: Evidence from deep-sea benthic foraminifera: Antarctic Research Series, v. 56, p. 141–165.
- Thomas, E., 1992b, Middle Eocene–late Oligocene bathyal benthic foraminifera (Weddell Sea): Faunal changes and implications for ocean circulation, in Prothero, D.R., and Berggren, W.A., eds., Late Eocene–Oligocene climatic and biotic evolution: Princeton, New Jersey, Princeton University Press, p. 245–271.
- Thomas, E., 1998, The biogeography of the late Paleocene benthic foraminiferal extinction, *in* Aubry, M.-P, Lucas, S.G., and Berggren, W.A., eds., Late Paleocene-early Eocene biotic and climatic events in the marine and terrestrial records: New York, Columbia University Press, p. 214–243.
- Thomas, E., 2003, Extinction and food at the sea floor: A high-resolution benthic foraminiferal record across the Initial Eocene Thermal Maximum, Southern Ocean Site 690, *in* Wing, S.L., Gingerich, P.D., Schmitz, B., and Thomas, E., eds., Causes and consequences of globally warm climates of the Paleogene: Geological Society of America Special Paper 369, p. 319–332.
- Thomas, E., and Gooday, A.J., 1996, Deep-sea benthic foraminifera: Tracers for Cenozoic changes in oceanic productivity?: Geology, v. 24, p. 355–358, doi: 10.1130/0091-7613(1996)024<0355:CDSBFT>2.3.CO;2.
- Thomas, E., and Vincent, E., 1987, Major changes in benthic foraminifera in the equatorial Pacific before the middle Miocene polar cooling: Geology, v. 15, p. 1035–1039, doi: 10.1130/0091-7613(1987)15<1035: EPDBFF>2.0.CO:2.
- Thomas, E., and Vincent, E., 1988, Early to middle Miocene deep-sea benthic foraminifera in the equatorial Pacific: Revue de Paléobiologie Special Volume 2 (BENTHOS '86), p. 583–588.
- Thomas, E., and Röhl, U., 2002, The Paleocene-Eocene Thermal Maximum in Ceara Rise Hole 929E, ODP Leg 154: Geological Society of America Abstracts with Programs, v. 34, no. 6, p. 462.
- Thomas, E., and Shackleton, N.J., 1996, The Palaeocene-Eocene benthic foraminiferal extinction and stable isotope anomalies: Geological Society [London] Special Publication 101, p. 401–441.
- Thomas, E., and Zachos, J.C., 2000, Was the late Paleocene thermal maximum a unique event?: GFF, v. 122, p. 169–170.

- Thomas, E., Booth, L., Maslin, M., and Shackleton, N.J., 1995, Northeastern Atlantic benthic foraminifera during the last 45,000 years: Changes in productivity seen from the bottom up: Paleoceanography, v. 10, p. 545–562, doi: 10.1029/94PA03056.
- Thomas, E., Zachos, J.C., and Bralower, T.J., 2000, Deep-sea environments on a warm Earth: Latest Paleocene–early Eocene, *in* Huber, B.T, MacLeod, K.G., and Wing, S.L., eds., Warm climates in earth history: Cambridge, UK, Cambridge University Press, p. 132–160.
- Thomas, E., Brinkhuis, H., Huber, M., and Röhl, U., 2006, An ocean view of the early Cenozoic Greenhouse World: Oceanography (Special Volume on Ocean Drilling), v. 19, p. 63–72.
- Tjalsma, R.C., and Lohmann, G.P., 1983, Paleocene-Eocene bathyal and abyssal benthic foraminifera from the Atlantic Ocean: Micropaleontology Special Publication 4, p. 1–90.
- Todo, Y., Kitazato, H., Hashimoto, J., and Gooday, A.J., 2005, Simple foraminifera flourish at the Ocean's deepest point: Science, v. 307, p. 689, doi: 10.1126/science.1105407.
- Toyofuku, T., and Kitazato, H., 2005, Micromapping of Mg/Ca values in cultures specimens of high magnesium benthic foraminifera: Geochemistry, Geophysics, Geosystems, v. 6, no. 11, doi: 10.1029/2005GC000961.
- Tremolada, F., and Bralower, T.J., 2004, Nannofossil assemblage fluctuations during the Paleocene-Eocene Thermal Maximum at Sites 213 (Indian Ocean) and 401(North Atlantic Ocean): Palaeoceanographic implications: Marine Micropaleontology, v. 52, p. 107–116, doi: 10.1016/j.marmicro.2004.04.002.
- Tripati, A., and Elderfield, H., 2004, Abrupt hydrographic changes in the equatorial Pacific and subtropical Atlantic from foraminiferal Mg/Ca indicate greenhouse origin for the thermal maximum at the Paleocene/Eocene boundary: Geochemistry, Geophysics, Geosystems, v. 5, Q02006, doi; 10.1029/2003GC000631.
- Tripati, A., and Elderfield, H., 2005, Deep-sea temperatures and circulation changes at the Paleocene-Eocene Thermal Maximum: Science, v. 308, p. 1894–1898, doi: 10.1126/science.1109202.
- Turley, C., 2002, The importance of 'marine snow': Microbiology Today, v. 29, p. 177–179.
- Tziperman, E., and Gildor, H., 2003, On the mid-Pleistocene transition to 100 kyr glacial cycle and the asymmetry between glaciation and deglaciation times: Paleoceanography, v. 18, p. 1001, doi: 10.1029/2001PA000627.
- van der Zwaan, G.J., Duijnstee, I.A.P., den Dulk, M., Ernst, S.R., Jannink, N.T., and Kouwenhoven, T.J., 1999, Benthic foraminifers: Proxies or problems? A review of paleoecological concepts: Earth Science Reviews, v. 46, p. 213–236.
- van Morkhoven, F.P.C.M., Berggren, W.A., and Edwards, A.S., 1986, Cenozoic cosmopolitan deep-water benthic foraminifera: Bulletin du Centre des Recherches Exploratoire et Productive, Elf-Aquitaine, Mémoires, v. 11, 421 p.
- van Santvoort, P.J.M., de Lange, G.J., Thomson, J., Cussen, H., Wilson, T.R.S., Krom, M.D., and Stroehle, K., 1996, Active post-deposition oxidation of the most recent sapropel (S1) in sediments of the eastern Mediterranean Sea: Geochemica et Cosmochimica Acta, v. 60, p. 4007–4024, doi: 10.1016/S0016-7037(96)00253-0.
- Verity, P.G., Smetacek, V., and Smayda, T., 2002, Status, trends and the future of the marine pelagic ecosystem: Environmental Conservation, v. 29, p. 207–237, doi: 10.1017/S0376892902000139.
- Vermeij, G.J., 1977, The Mesozoic Marine Revolution: Evidence from snails, predators and grazers: Paleobiology, v. 3, p. 245–258.
- Von Hillebrandt, A., 1962, Das Palaeozaen und seine Foraminiferenfauna im Becken von Reichenhall und Salzburg: Bayerische Akademie der Wissenschaften, Mathematisch-Naturwissenschaftliche Klasse, Abhandlungen, Neue Folge, v. 108, 182 p.

- Weinholz, P., and Lutze, G.F., 1989, The *Stilostomella* extinction: Proceedings of the Ocean Drilling Program, Scientific results, Volume 108: College Station, Texas, Ocean Drilling Program, p. 113–117.
- Westerhold, T., Röhl, U., Laskar, J., Raffi, I., Bowles, J., Lourens, L.J., and Zachos, J.C., 2007, On the duration of Magnetochrons C24r and C25n, and the timing of early Eocene global warming events: Implications from the ODP Leg 208 Walvis Ridge depth transect: Paleoceanography, in press.
- Weston, N.B., and Joye, S.B., 2005, Temperature-driven decoupling of key phases of organic matter degradation in marine sediments: Proceedings of the National Academy of Sciences USA, v. 102, p. 17,036–17,040, doi: 10.1073/pnas.0508798102.
- Widmark, J., and Malmgren, B., 1992, Benthic foraminiferal changes across the Cretaceous-Tertiary boundary in the deep sea: DSDP Sites 525, 527 and 465: Journal of Foraminiferal Research, v. 22, p. 81–113.
- Wing, S.L., Gingerich, P.D., Schmitz, B., and Thomas, E., eds., 2003, Causes and consequences of globally warm climates of the Paleogene: Geological Society of America Special Paper 369, 614 p.
- Wing, S.L., Harrington, G.J., Smith, F.A., Bloch, J.I., Boyer, D.M., and Freeman, K.H., 2005, Transient floral change and rapid global warming at the Paleocene-Eocene boundary: Science, v. 310, p. 993–996, doi: 10.1126/science.1116913.
- Woodruff, F., and Douglas, R.G., 1981, Response of deep-sea benthic foraminifera to Miocene paleoclimate events, DSDP Site 289: Marine Micropaleontology, v. 6, p. 617–632, doi: 10.1016/0377-8398(81)90024-4.
- Woodruff, F., and Savin, S.M., 1989, Miocene deepwater oceanography: Paleoceanography, v. 4, p. 87–140.
- Wyville Thomson, C., 1873, The depths of the sea, An account of the general results of the dredging cruises of H.M. SS. 'Porcupine' and 'Lightning' during the summers of 1868, 1869 and 1870, under the scientific direction of Dr. Carpenter, F. R. S., J. Gwyn Jeffreys, F. R. S., and Dr. Wyville Thomson, F. R. S: London, Macmillan, 527 p. [Online at http://www.19thcenturyscience.org/HMSC/HMSC-INDEX/index-linked.htm.]
- Zachos, J.C., and Arthur, M.A., 1986, Paleoceanography of the Cretaceous-Tertiary boundary event: Inferences from stable isotope and other data: Paleoceanography, v. 1, p. 5–26.
- Zachos, J.C., Arthur, M.A., and Dean, W.E., 1989, Geochemical evidence for suppression of pelagic marine productivity at the Cretaceous/Tertiary boundary: Nature, v. 337, p. 61–64, doi: 10.1038/337061a0.
- Zachos, J.C., Pagani, M., Sloan, L., Thomas, E., and Billups, K., 2001, Trends, rhythms, and aberrations in global climate 65 Ma to present: Science, v. 292, p. 686–693, doi: 10.1126/science.1059412.
- Zachos, J.C., Wara, M.W., Bohaty, S., Delaney, M.L., Petrizzo, M.R., Brill, A., Bralower, T.J., and Premoli-Silva, I., 2003, A transient rise in tropical sea surface temperature during the Paleocene-Eocene Thermal Maximum: Science, v. 302, p. 1551–1554, doi: 10.1126/science.1090110.
- Zachos, J.C., Röhl, Ü., Schellenberg, S.A., Sluijs, A., Hodell, D.A., Kelly, D.C., Thomas, E., Nicolo, M., Raffi, I., Lourens, L., Dick Kroon, D., and McCarren, H., 2005, Extreme acidification of the Atlantic Ocean at the Paleocene-Eocene boundary (~ 55Mya): Science, v. 308, p. 1611–1615, doi: 10.1126/science.1109004.
- Ziveri, P., Stoll, H.M., Probert I., Klaas, C., Geisen, M., Ganssen, G., and Young, J., 2003, Stable isotope vital effects in coccolith calcite: Earth and Planetary Science Letters, v. 210, p. 137–149.
- Zonneveld, K., 2004, Potential use of stable oxygen isotope composition of *Thoracosphaera heimii* (Dinophyceae) for upper watercolumn (thermocline) temperature reconstruction: Marine Micropaleontology, v. 50, p. 307–317, doi: 10.1016/S0377-8398(03)00097-5.

Manuscript Accepted by the Society 20 November 2006